







Play made easy — our mission, your joy. We're dedicated to simplifying your playground experience.

We're one company providing all the products you need to build your outdoor playground space, including shades, pavilions, and site furniture.

Learn more at superiorrecreational products.com.

Superior Shade Superior Shelter Superior Amenities
Superior Playgrounds

YOUF CE resou

Our dedicated sales representatives are not just a voice on the phone, they're right where you are.

They stand ready to provide expert guidance and support, making your experience with us both convenient and tailored to your unique requirements.

Helping you say goodbye to bidding and hello to contract pricing.

To help ease the strain of bid solicitation, Superior has opportunities for organizations to utilize national purchasing power by buying our products through reputable purchasing cooperatives. Learn more at srpplayground.com/buying-cooperatives.











SRP//X/

A themed playground is like an open book, where every structure and element tells a unique story.

A playground is a canvas for storytelling. As children climb, swing, and slide, they're not just having fun — they're living out stories of bravery, discovery, and friendship. As experts in creating one-of-a-kind playgrounds, our team will work with you to tell the story of your community through a themed playground.



View Our Designs on Page 32



















e Play
In Ins

Providing inclusive play opportunities for a community is essential to ensure that every child, of every ability and background, can experience the joys of play and social interaction. Inclusive playgrounds promote empathy, break down barriers, and foster a sense of belonging among children of diverse abilities.

Inclusive Play Considerations

Access Points

Provide multiple opportunities for individuals to independently access play and engage in intuitive play patterns.

Integration

Include play events that children of all abilities can access throughout the play environment in order to encourage inclusion among all children.

Variety

Offer a balance of play activities that support the physical, social-emotional, sensory, cognitive, and communicative needs of all children.

New!

The HelioNet combines the thrill of climbing, the joy of swinging, and the excitement of balance, all within a customizable shaded environment.

Learn more on page 100.

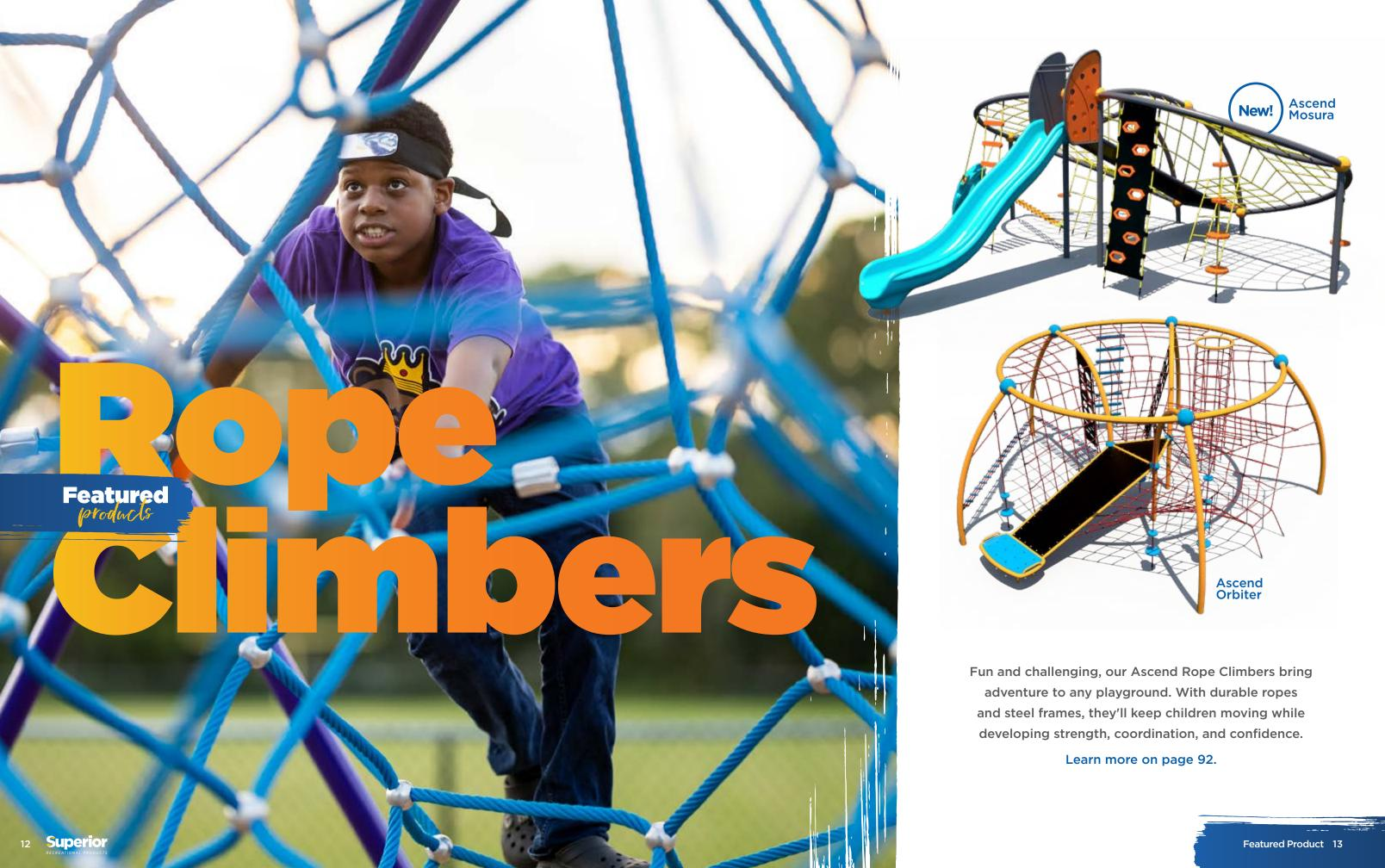














Featured products

The Tower Series offers an exhilarating experience that allows children to ascend to impressive heights while enjoying thrilling slides, challenging climbs, and panoramic views. These structures create an unforgettable environment for children to explore and conquer. These structures are designed fully enclosed with panels or barriers and meet ASTM standards for playground equipment.

Learn more on page 58.

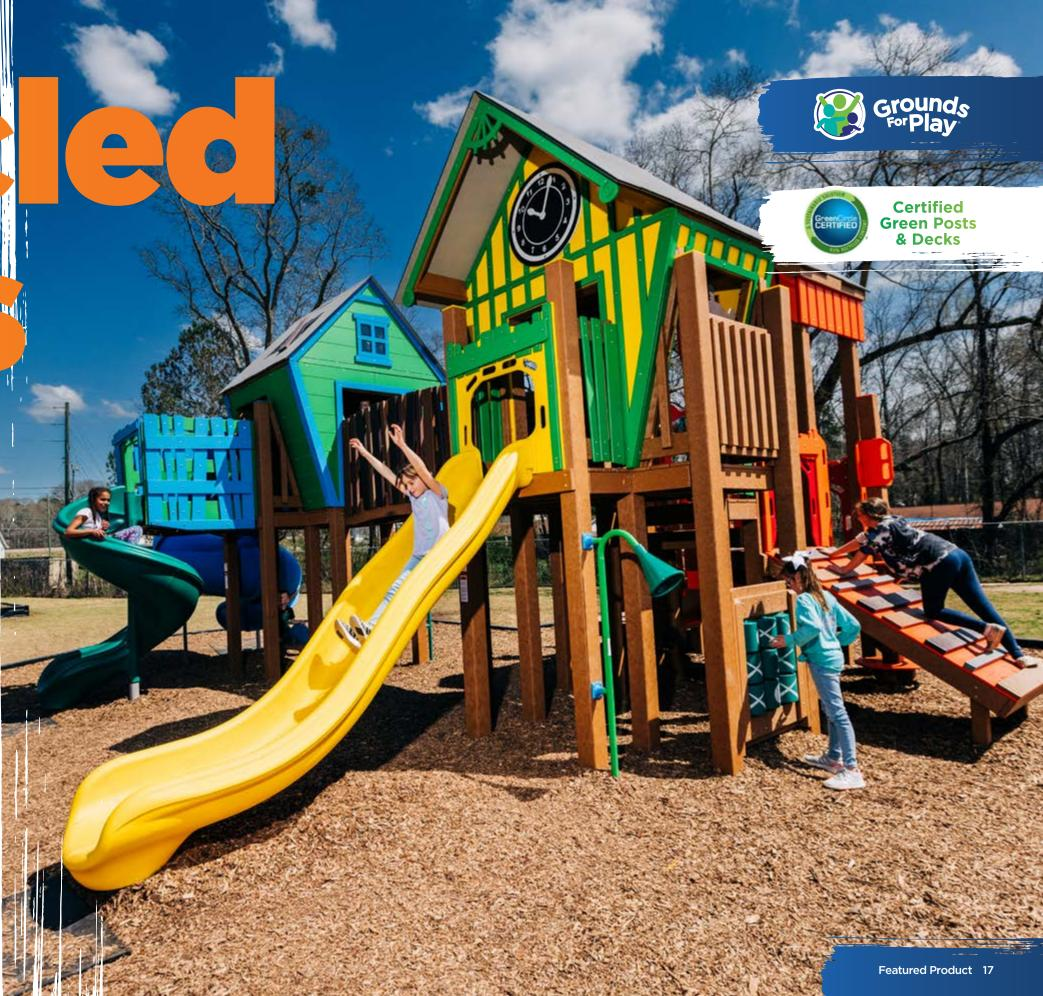


Featured products

Our recycled playground line, Grounds For Play®, has the natural look of wood but requires minimal maintenance. The posts and decks are made from reclaimed post-consumer plastic products like milk jugs. What's more, our recycled line focuses on early childhood development with play themes around dramatic play, nature play, art play, and more.

Discover more at groundsforplay.com.



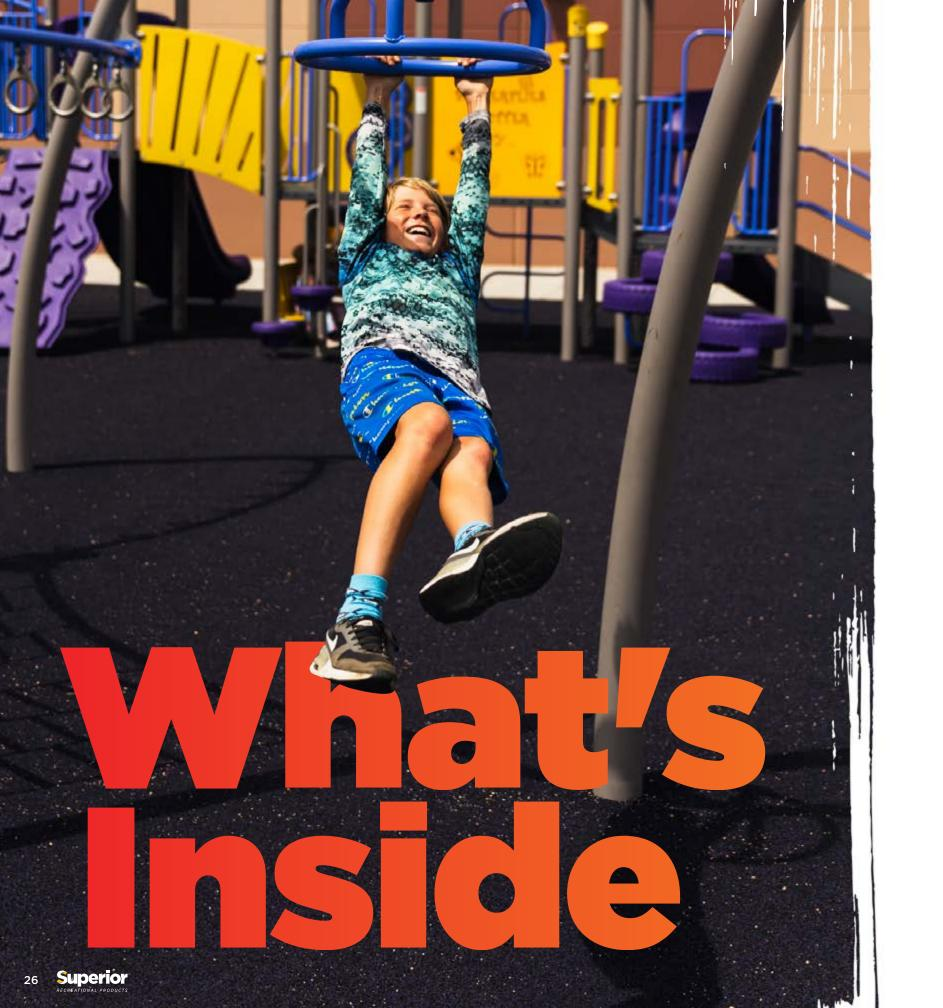














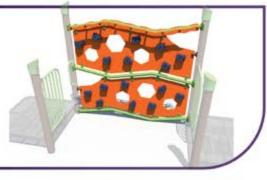
Early Childhood Structures





Freestanding Play

Structure Components





Complete Your Space







Themed Series Ages 2-5, 2-12, 5-12

Our talented team of skilled professionals can bring your ideas to life utilizing our Adventure, Expedition, or Recycled Series as the base.

Go Green With our Recycled Series!

Tower Series Ages 5-12

Soaring to towering heights, our Tower Series features 5" steel posts and our tallest deck heights.



Adventure Series Ages 2-5, 2-12, 5-12

This budget-friendly series (our PS3) features a 3.5" post system, an 8' max deck height, and offers design flexibility for small spaces.



Expedition Series Ages 2-5, 2-12, 5-12

With its sturdy design, this 5" steel post (our PS5) and deck system is easy to install, offers the most design flexibility, features an 8' max deck height, and is ideal for inclusive play designs.



Active Series Ages 5-12

This 5" steel post series keeps children active with its obstacle course-like activities.



Recycled Series Ages 2-5, 2-12, 5-12

The decks, 6" posts, and barriers utilize 100% recycled material. This series is available through our themed series or you can learn more at groundsforplay.com.



All of our playgrounds feature a clean, no-clamp connection.








	MOD
Want to see an overhead view?	SRP
See page 156	SRP
	CDD

MODEL	AGES	CAPACITY	SIZE	USE ZONE	FALL HEIGHT	EST. TIMBER COUNT	ADA
SRPFX-50373	2-12	130	45′ x 36′	57' x 47'	7′	55	Yes
SRPFX-50372-01	5-12	104	66' x 40'	80′ x 48′	7′	61	Yes
SRPFX-50043-R3	5-12	59	34' x 23'	46' x 35'	7′	35	Yes

*Please Note: The MSRP listed is only an estimate. Please request an official quote.

Play Structures 33



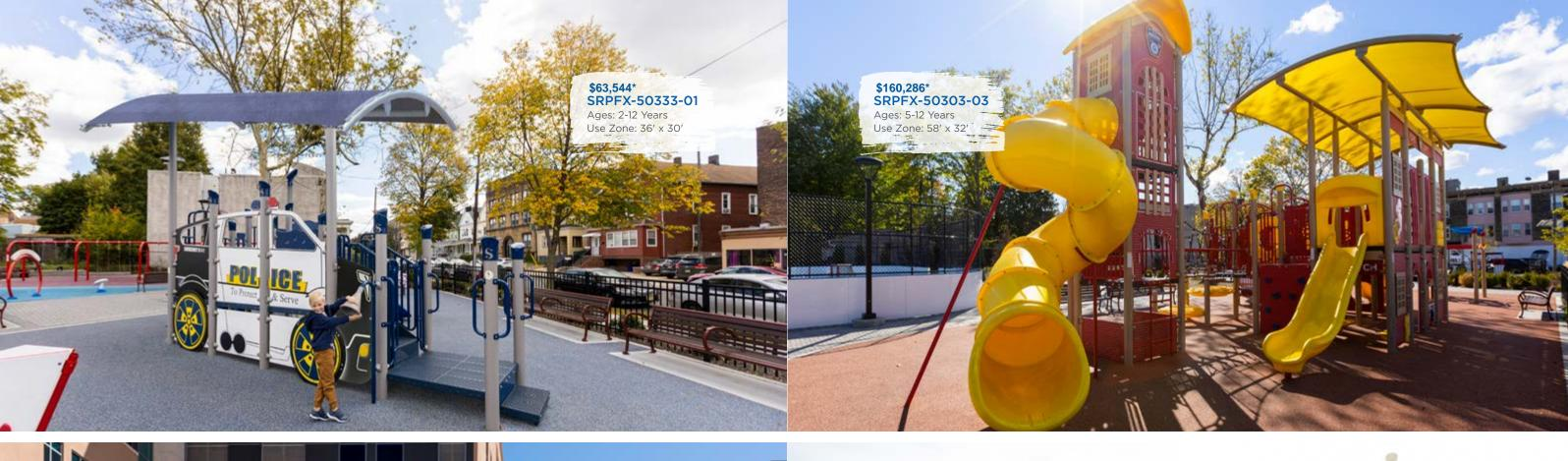


Want to see an
overhead view?
See page 156.

MODEL	AGES	CAPACITY	SIZE	USE ZONE	FALL HEIGHT	EST. TIMBER COUNT	ADA
SRPFX-50290	2-12	38	24′ x 13′	35′ x 25′	5′	24	Yes
SRPFX-50218-R1	5-12	85	30' x 23'	42′ x 35′	6′	34	Yes

Want to see an
overhead view?
See page 156

MODEL	AGES	CAPACITY	SIZE	USE ZONE	FALL HEIGHT	EST. TIMBER COUNT	ADA
SRPFX-50302-R3	2-12	42	33' x 29'	45′ x 39′	6′	34	Yes
SRPFX-50108-R2	2-12	114	41' x 21'	53' x 32'	6′	40	Yes





	Want to see an
١	overhead view?
ı	See page 156.

MODEL	AGES	CAPACITY	SIZE	USE ZONE	FALL HEIGHT	EST. TIMBER COUNT	ADA
SRPFX-50333-01	2-12	54	24' x 20'	36' x 30'	4′	29	Yes
SRPFX-50183	2-12	68	33' x 23'	45' x 35'	5′	33	Yes

Want to see an overhead view? See page 156
--

MODEL	AGES	CAPACITY	SIZE	USE ZONE	FALL HEIGHT	EST. TIMBER COUNT	ADA
SRPFX-50303-03	5-12	119	47' x 43'	58′ x 32′	10′	42	Yes
SRPFX-50162-03	2-12	87	24' x 22'	36' x 22'	5′	30	Yes







Want to see an
overhead view? See page 156.

MODEL	AGES	CAPACITY	SIZE	USE ZONE	FALL HEIGHT	EST. TIMBER COUNT	ADA
SRPFX-50390-R1	5-12	168	46' x 43'	58′ x 57′	13′	50	Yes
SRPFX-50350	2-12	199	56' x 29'	69' x 41'	6′	45	Yes

MODEL	AGES	CAPACITY	SIZE	USE ZONE	FALL HEIGHT	EST. TIMBER COUNT	ADA
SRPFX-50220-01	2-12	117	38′ x 35′	50′ x 47′	7′	43	Yes
SRPFX-50222-02	5-12	201	53' x 43'	66' x 57'	13′	51	Yes





	Want to see an
1	overhead view?
	See page 156.

MODEL	AGES	CAPACITY	SIZE	USE ZONE	FALL HEIGHT	EST. TIMBER COUNT	ADA
SRPFX-50240	2-12	85	42′ x 29′	52' x 41'	6′	40	Yes
SRPFX-50078-R1	2-5	35	21' x 19'	33' x 31'	4'	27	Yes

Want to see an overhead view?
See page 156.

Ī	MODEL	AGES	CAPACITY	SIZE	USE ZONE	FALL HEIGHT	EST. TIMBER COUNT	ADA
	SRPFX-50216	5-12	58	27' x 23'	39′ x 35′	6′	30	Yes
	SRPFX-50234	5-12	39	24' x 19'	35′ x 34′	10′	29	Yes







Want to see an overhead view?
See page 156.

MODEL	AGES	CAPACITY	SIZE	USE ZONE	FALL HEIGHT	EST. TIMBER COUNT	ADA
SRPFX-50308=S1	5-12	172	48' x 30'	61' x 42'	7′	42	Yes
SRPFX-50074-R4	5-12	88	40' x 23'	49' x 33'	6′	38	Yes

Want to see an overhead view?
See page 156.

MODEL	AGES	CAPACITY	SIZE	USE ZONE	FALL HEIGHT	EST. TIMBER COUNT	ADA
SRPFX-50305	5-12	123	44' x 31'	56' x 42'	7′	48	Yes
SRPFX-50309	2-12	87	31' x 30'	43' x 43'	6′	37	Yes

Themed Economy Series



\$81,788* FX3-SHP512-001

Ages: 5-12 Years Use Zone: 47' x 36' Concept Only*

Want to see an overhead view?
See page 156.

MODEL	AGES	CAPACITY	SIZE	USE ZONE	FALL HEIGHT	EST. TIMBER COUNT	ADA
FX3-SHP212-001	2-12	45	30′ x 19′	42' x 31'	5′	30	Yes
FX3-SHP512-001	5-12	57	35' x 24'	47' x 36'	7′	36	Yes

\$36,058* FX3-NAT212-004

Ages: 2-12 Years Use Zone: 31' x 28' Concept Only*









	MODEL
Want to see an overhead view?	FX3-NAT:
See page 156.	FX3-NAT

MODEL	AGES	CAPACITY	SIZE	USE ZONE	FALL HEIGHT	EST. TIMBER COUNT	ADA
FX3-NAT212-004	2-12	27	19' x 16'	31' x 28'	5′	34	Yes
FX3-NAT512-008	5-12	40	34' x 21'	46' x 33'	7′	33	Yes

Themed Economy Series

\$42,202* FX3-FRM212-001Ages: 2-12 Years
Use Zone: 33' x 29' Concept Only*





\$68,875* FX3-FRM512-001



Want to see an overhead view?
See page 156.

MODEL	AGES	CAPACITY	SIZE	USE ZONE	FALL HEIGHT	EST. TIMBER COUNT	ADA
FX3-FRM212-001	2-12	33	17' x 21'	33' x 29'	5′	26	Yes
FX3-FRM512-001	5-12	42	30' x 24'	44' x 38'	8′	38	Yes



\$40,628* FX3-CAS512-001 Ages: 5-12 Years



Want to see an	
overhead view?	
See page 156.	

FX3-CAS212-001 2-12 22 21' x 12' 33' x 24' 5'	24 Yes	es:
FX3-CAS512-001 5-12 28 24' x 24' 37' x 36' 7'	31 Yes	es:





	MODEL	AGES	CAPACITY	SIZE	USE ZONE	FALL HEIGHT	ES
Want to see an overhead view?	FX3-WST205-001	2-5	29	19' x 17'	31′ x 29′	4'	
See page 156.	FX3-WST212-001	2-12	29	19' x 19'	31' × 31'	5′	

EST. TIMBER COUNT ADA 25 Yes \$48,633* FX3-TRN212-001

Ages: 2-12 Years Use Zone: 40' x 29'





	MODEL	AGES	CAPACITY	SIZE	USE ZONE	FALL HEIGHT	EST. TIMBER COUNT	ADA
Want to see an overhead view?	FX3-TRN212-001	2-12	41	28' x 16'	40' x 29'	6′	29	Yes
See page 156.	FX3-TRN512-001	5-12	51	39' x 16'	53' x 27'	8′	36	Yes





Want to see an overhead view?
See page 156.

MODEL	AGES	CAPACITY	SIZE	USE ZONE	FALL HEIGHT	EST. TIMBER COUNT	ADA
R3FX-30157-R1	2-12	82	32' x 25'	44' x 37'	6′	35	Yes
R3FX-30169	2-5	60-65	25' x 24'	37′ x 36′	4'	31	Yes

\$35,913 R3FX-30187

Age Group: 2-5 Years Use Zone: 35' x 28'



\$62,808* R3FX-30156Age Group: 2-5 Years Use Zone: 32' x 28'



\$42,064* R3FX-30191 Age Group: 2-5 Years

Use Zone: 30' x 22'



Want to see an
overhead view?
See page 156.

MODEL	AGES	CAPACITY	SIZE	USE ZONE	FALL HEIGHT	EST. TIMBER COUNT	ADA
R3FX-30187	2-5	10-15	22' x 16'	35′ x 28′	4'	27	Yes
R3FX-30156	2-5	45-50	20' x 16'	32′ x 28′	4'	25	Yes
R3FX-30191	2-5	25-30	18' x 13'	30' x 22'	3′	22	Yes







Want to see an
overhead view?
See page 156.


MODEL	AGES	CAPACITY	SIZE	USE ZONE	FALL HEIGHT	EST. TIMBER COUNT	ADA
R3FX-30076-B	5-12	129	44' x 22'	59' x 34'	8′	43	Yes
R3FX-30076-A-R2	2-12	53	20' x 16'	32' x 29'	4'	24	Yes

*Please Note: The MSRP listed is only an estimate. Please request an official quote.

	Want to see an overhead view?
П	See page 156.

1	MODEL	AGES	CAPACITY	SIZE	USE ZONE	FALL HEIGHT	EST. TIMBER COUNT	ADA
	R3FX-30091-003	2-12	47	25′ x 17′	37' x 29'	6′	28	Yes
	R3FX-30037-02	2-12	81	38' x 22'	50' x 34'	6′	37	Yes







Want to see an overhead view?
See page 156.

MODEL	AGES	CAPACITY	SIZE	USE ZONE	FALL HEIGHT	EST. TIMBER COUNT	ADA
R3FX-30072-R1	5-12	140	64' x 44'	71′ x 56′	7′	62	Yes
R3FX-30038-R1	2-5	35	22' x 15'	34' x 27'	4'	26	Yes

Want to see an overhead view?
See page 156.

MODEL	AGES	CAPACITY	SIZE	USE ZONE	FALL HEIGHT	EST. TIMBER COUNT	ADA
R3FX-30055-R4	5-12	232	54' x 47'	66' x 59'	8′	60	Yes
R3FX-30082-R2	5-12	99	31' x 28'	43' x 38'	6′	32	Yes





14/
Want to see an
overhead view?
See page 156.

MODEL	AGES	CAPACITY	SIZE	USE ZONE	FALL HEIGHT	EST. TIMBER COUNT	ADA
R3FX-30093-003	2-12	67	33' x 20'	45′ x 32′	5′	32	Yes
R3FX-30024-R1	2-12	80	29' x 27'	41' x 39'	5′	34	Yes

MODEL	AGES	CAPACITY	SIZE	USE ZONE	FALL HEIGHT	EST. TIMBER COUNT	ADA
R3FX-30029-R2	5-12	120	49' x 37'	61' x 49'	7′	51	Yes
R3FX-30099	2-5	36	28' x 20'	40' x 32'	5′	30	Yes







Want to see an
overhead view?
See page 156.

1	MODEL	AGES	CAPACITY	SIZE	USE ZONE	FALL HEIGHT	EST. TIMBER COUNT	ADA
	FXT-50001	5-12	82	41' x 33'	60' x 49'	14′	46	Yes
	FXT-50000	5-12	82	41' x 33'	56' x 46'	14′	46	Yes
J	FXT-50003	5-12	115	49' x 43'	62' x 57'	13′	49	Yes





٦	MODEL	AGES	CAPACITY	SIZE	USE ZONE	FALL HEIGHT	EST. TIMBER COUNT	ADA	
	FXT-50023	5-12	109	54′ x 49′	66′ x 63′	14′	62	Yes	
	FXT-50025	5-12	62	25' x 18'	37' x 30'	10′	29	Yes	





Want to see an	MODEL	AGES	CAPACITY	SIZE	USE ZONE	FALL HEIGHT	EST. TIMBER COUNT	ADA
overhead view?	FXT-50015	5-12	148	59′ x 57′	71′ x 66′	14′	77	Yes
See page 156.	FXT-50012	5-12	85	46' x 22'	58' x 34'	12'	41	Yes

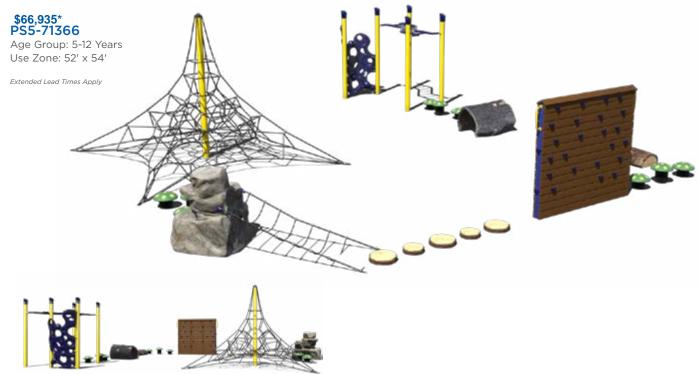
*Please Note: The MSRP listed is only an estimate. Please request an official quote.

Marning! Installation over a hard surface such as concrete, asphalt, or packed earth may result in serious injury from falls.

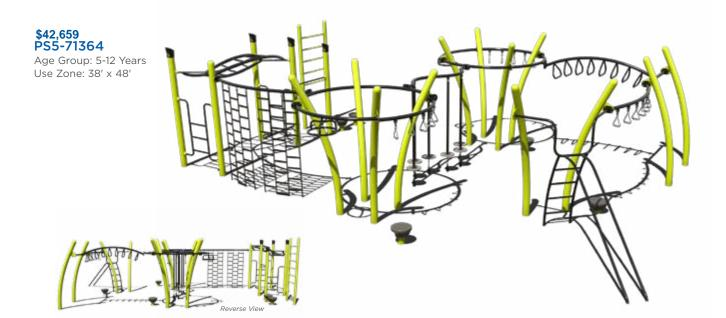


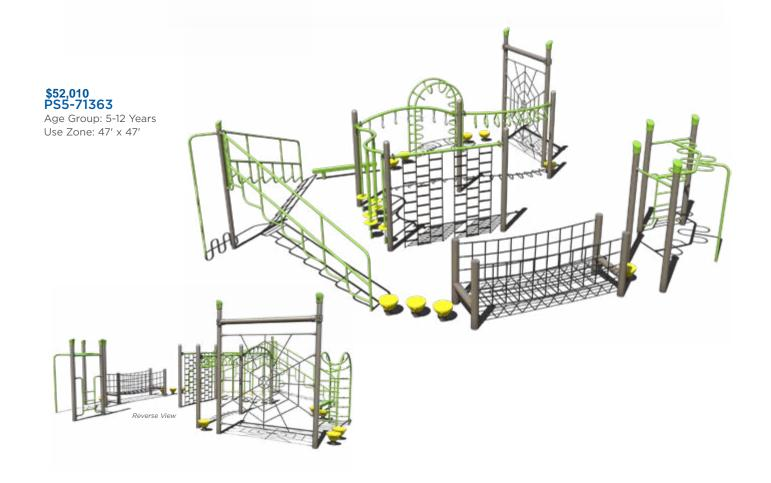






	MODEL	AGES	CAPACITY	SIZE	USE ZONE	FALL HEIGHT	EST. TIMBER COUN
Want to see an overhead view?	PS5-71361	5-12	30-35	28' x 43'	40′ x 55′	7′	45
See page 156.	PS5-71366	5-12	30-35	40' x 37'	52' x 54'	7′	58





Want to see an	MODEL	AGES	CAPACITY	SIZE	USE ZONE	FALL HEIGHT	EST. TIMBER COUNT
overhead view?	PS5-71364	5-12	25-30	26' x 36'	38′ x 48′	7'	40
See page 156.	PS5-71363	5-12	30-35	35' x 35'	47' × 47'	11′	43







MODEL	AGES	CAPACITY	SIZE	USE ZONE	FALL HEIGHT	EST. TIMBER COUNT	ADA
PS3-71844-1	5-12	69	40′ x 38′	52′ x 50′	6′	46	Yes
PS5-72546	5-12	70-75	52' x 16'	64′ x 28′	6′	41	Yes
PS3-33669-1	5-12	38	22' x 25'	34' x 37'	6′	31	Yes





Want to see an
overhead view?
See page 156.

MODEL	AGES	CAPACITY	SIZE	USE ZONE	FALL HEIGHT	EST. TIMBER COUNT	ADA
PS5-70851-2	5-12	100-110	42' x 46'	54′ x 58′	7′	48	Yes
PS3-71021	5-12	34	24' x 23'	36' x 35'	7′	28	Yes

 to see an ead view?
 age 156.

MODEL	AGES	CAPACITY	SIZE	USE ZONE	FALL HEIGHT	EST. TIMBER COUNT	ADA
PS3-71392-1	5-12	55-60	35′ x 30′	47' x 42'	7′	40	Yes
PS3-70058	5-12	30-35	31' x 22'	43' x 34'	5′	37	Yes

\$95,397 PS3-71784-1 Age Group: 5-12 Years Use Zone: 55' x 42' \$87,173 Available Without Shade PS3-71784-2



MODEL	AGES	CAPACITY	SIZE	USE ZONE	FALL HEIGHT	EST. TIMBER COUNT	ADA
PS3-71784-1	5-12	45-50	43' x 30'	55′ x 42′	6′	42	Yes
PS3-71731-1	5-12	40-45	36' x 23'	48' x 35'	7′	42	Yes





	MODEL	AGES	CAPACITY	SIZE	USE ZONE	FALL HEIGHT	EST. TIMBER COUNT	ADA
Want to see an overhead view?	PS3-71814	5-12	40-45	35′ x 20′	47' x 42'	7′	41	Yes
See page 156.	PS3-72372	5-12	20-25	21' x 23'	33′ x 35′	7′	29	Yes

Want to see an overhead view?
See page 156.





Want to see an overhead view?
See page 156.

MODEL	AGES	CAPACITY	SIZE	USE ZONE	FALL HEIGHT	EST. TIMBER COUNT	ADA
PS5-71096	2-12	35-40	26' x 23'	38′ x 35′	5′	30	Yes
PS3-71067	2-12	30-35	28' x 10'	40' x 22'	5′	32	Yes

	Want to see an overhead view?
l	See page 156.

MODEL	AGES	CAPACITY	SIZE	USE ZONE	FALL HEIGHT	EST. TIMBER COUNT	ADA
PS3-71313	2-12	20-25	27' x 11'	39′ x 23′	6′	28	Yes
PS3-71816	2-12	40-45	32' x 21'	44' x 33'	5′	35	Yes







Want to see an overhead view?
Overnead view:
See page 156.

MODEL	AGES	CAPACITY	SIZE	USE ZONE	FALL HEIGHT	EST. TIMBER COUNT	ADA
PS3-33461-2	2-12	35-40	47' x 16'	59' x 28'	6′	39	Yes
PS3-70570	2-12	20-25	27' x 17'	39' x 29'	6′	28	Yes

	Want to see an
ı	overhead view?
	See page 156.

MODEL	AGES	CAPACITY	SIZE	USE ZONE	FALL HEIGHT	EST. TIMBER COUNT	ADA
PS3-31908	2-12	35-40	23' x 17'	35′ x 29′	4'	32	Yes
PS5-70244-4	2-12	75-80	37' x 25'	49' x 37'	5′	36	Yes

2-12 Years





Mant to 222 22	MODEL	AGES	CAPACITY	SIZE	USE ZONE	FALL HEIGHT	EST. TIMBER COUNT	ADA
Want to see an overhead view?	PS3-72374	2-12	30-35	30′ x 13′	42′ x 25′	4'	30	Yes
See page 156.	PS3-71835	2-12	40-45	35′ x 20′	47' x 32'	4'	35	Yes



\$36,816 PS3-71032

Age Group: 2-12 Years Use Zone: 33' x 30' \$32,087 Available Without Shade PS3-71032-1





Want to see an overhead view?
See page 156.

PS3-72373 2-12 30-35 29' x 18' 41' x 30' 4'	33	Yes
PS3-71032 2-12 30-35 21' x 18' 33' x 30' 4'	30	Yes





Want to see an						
overhead view?						
See page 156.						

MODEL	AGES	CAPACITY	SIZE	USE ZONE	FALL HEIGHT	EST. TIMBER COUNT	ADA
PS3-71158	2-5	20-25	16' x 12'	28' x 24'	3'	22	Yes
PS3-71586	2-5	25-30	17' x 16'	29' x 28'	4'	23	Yes

Want to see a overhead view	-
See page 156	

MODEL	AGES	CAPACITY	SIZE	USE ZONE	FALL HEIGHT	EST. TIMBER COUNT	ADA
PS3-72553	2-5	52	45′ x 26′	57′ x 38′	4'	39	Yes
PS3-71968	2-5	25-30	22' x 16'	34' x 28'	3'	26	Yes

2-5 Years

\$46,123 PS3-71098 Age Group: 2-5 Years Use Zone: 38' x 31'





\$42,824 PS3-71401

Age Group: 2-5 Years Use Zone: 30' x 33' \$37,579 Available Without Shade PS3-71401-1





Want to see an overhead view?
See page 156.

MODEL	AGES	CAPACITY	SIZE	USE ZONE	FALL HEIGHT	EST. TIMBER COUNT	ADA
PS3-71098	2-5	30-35	26' x 19'	38′ x 31′	3′	30	Yes
PS3-71401	2-5	35-40	18' x 21'	30' x 33'	3′	27	Yes





Want to see an overhead view? See page 156.	MODEL	AGES	CAPACITY	SIZE	USE ZONE	FALL HEIGHT	EST. TIMBER COUNT	AD
	PS3-31400-1	2-5	30-35	24′ x 15′	38' x 28'	5′	34	Ye
	PS3-72549	2-5	25-30	30′ x 18′	42' x 30'	4'	33	Ye

Quick Ship 🖘

Choose from these six play structures in either the Terra or Spring Storm color scheme and your playground will ship within ten business days, excluding holidays.

\$28,912 PS3-70693

Age Group: 2-5 Years Use Zone: 32' x 22'







\$25,863 PS3-72216 Age Group: 2-5 Years Use Zone: 28' x 27'





\$31,248 PS3-31905

Age Group: 2-12 Years Use Zone: 30' x 30'





Want to see an
overhead view?
See page 156.

MODEL	AGES	CAPACITY	SIZE	USE ZONE	FALL HEIGHT	EST. TIMBER COUNT	ADA
PS3-70693	2-5	20-25	20' x 10'	32' x 22'	3'	22	Yes
PS3-72216	2-5	15-20	16' x 15'	28' x 27'	3'	25	Yes
PS3-31905	2-12	20-25	18' x 18'	30' x 30'	5′	25	Yes



\$35,058 PS3-72329

Age Group: 5-12 Years Use Zone: 36' x 31'





\$22,406 PS3-32207

Age Group: 5-12 Years Use Zone: 30' x 30'





\$45,222 PS3-72338

Age Group: 5-12 Years Use Zone: 37' x 32'









	MODEL	AGES	CAPACITY	SIZE	USE ZONE	FALL HEIGHT	EST. TIMBER COUNT	
Vant to see an	PS3-72329	5-12	25-30	24' x 19'	36' x 31'	6′	28	
verhead view? See page 156.	PS3-32207	5-12	15-20	18' x 18'	30' x 30'	7′	26	
	PS3-72338	5-12	35-40	25' x 20'	37' x 32'	6′	31	

ADA

Yes

















\$9,133 AIGO12

Age Group: 6-23 Months Capacity: 7 Structure Size: 11' x 2 ½' Use Zone: 24' x 15' Includes:

- Slide
- Bongos
- Finger Maze
- Stairs





\$10,668 AIGO21

Age Group: 6-23 Months Capacity: 8 Structure Size: 11' x 6' Use Zone: 24' x 19' Includes:

- Slide
- Bongos
- Shape Spinners
- Stairs
- Sound Cylinder and Bead Panel
- Arch Climber





\$13,344 AIGO31

Age Group: 6-23 Months Capacity: 9 Structure Size: 11' x 8 ½' Use Zone: 24' x 21' Includes:

- Slide
- Bongos
- Spin and Find
- Stairs
- Texture Panel
- Texture Climber



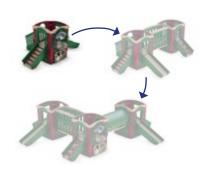


\$7,204 Phase One

Structure: TFR0520XX Age Group: 6-23 Months Capacity: 5 Structure Size: 8' x 6' Includes:

- Stairs
- Slide
- Bubble Window
- Texture Panel
- Climber





\$13,818 Phase Two

Structure: TFR0533XX Age Group: 6-23 Months Capacity: 10 Structure Size: 12' x 8' Includes:

- Phase One
- Bridge
- Climber
- Stairs
- Activity Panels





\$21,068 Phase Three

Structure: TFR0518XX Age Group: 6-23 Months Capacity: 15 Structure Size: 14' x 15' Includes:

- Phase Two
- Crawl Tube
- Slide
- Activity Panels







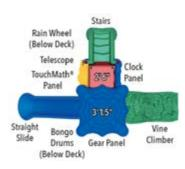
Discovery Centers®

These units offer standards-based developmental and educational activities. They are easy to assemble and come with a 10-year limited warranty on upright posts and a 5-year limited warranty on plastic. Colors are shown. Mounting options available are ground spike or anchor bolt. Inquire about part numbers for each.

\$7,521 Discovery Center 2

Age Group: 2-5 Years





\$10,898 Discovery Center 4

Structure: Inquire for part number

Age Group: 2-5 Years **Use Zone:** 27' x 28'

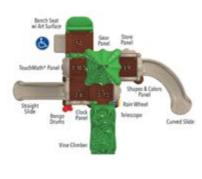




\$12,823 **Discovery Center 5**

Structure: Inquire for part number Age Group: 2-5 Years **Use Zone:** 28' x 31'





Discovery Centers is a registered trademark of PlayCore IP Sub, Inc.

MODEL	AGES	CAPACITY	USE ZONE	FALL HEIGHT	MOUNTING
Discovery Center 2	2-5	10-15	22' x 27'	3′ 1.5″	Ground Spike or Anchor Bolt
Discovery Center 4	2-5	15-20	27' x 28'	3′ 1.5″	Ground Spike or Anchor Bolt
Discovery Center 5	2-5	20-25	28' x 31'	3′ 9″	Ground Spike or Anchor Bolt

\$5,066 Seedling

Structure: Inquire for part number **Age Group:** 6-23 Months **Use Zone:** 13' 7" x 13' 5"



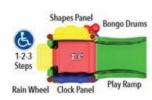


\$3,683 Super Sprout

Structure: Inquire for part number Age Group: 6-23 Months **Use Zone:** 14′ 2″ × 10′ 5″

Meets ASTM F1487 Standards



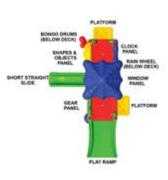


\$7,061 Sapling

Structure: Inquire for part number Age Group: 6-23 Months

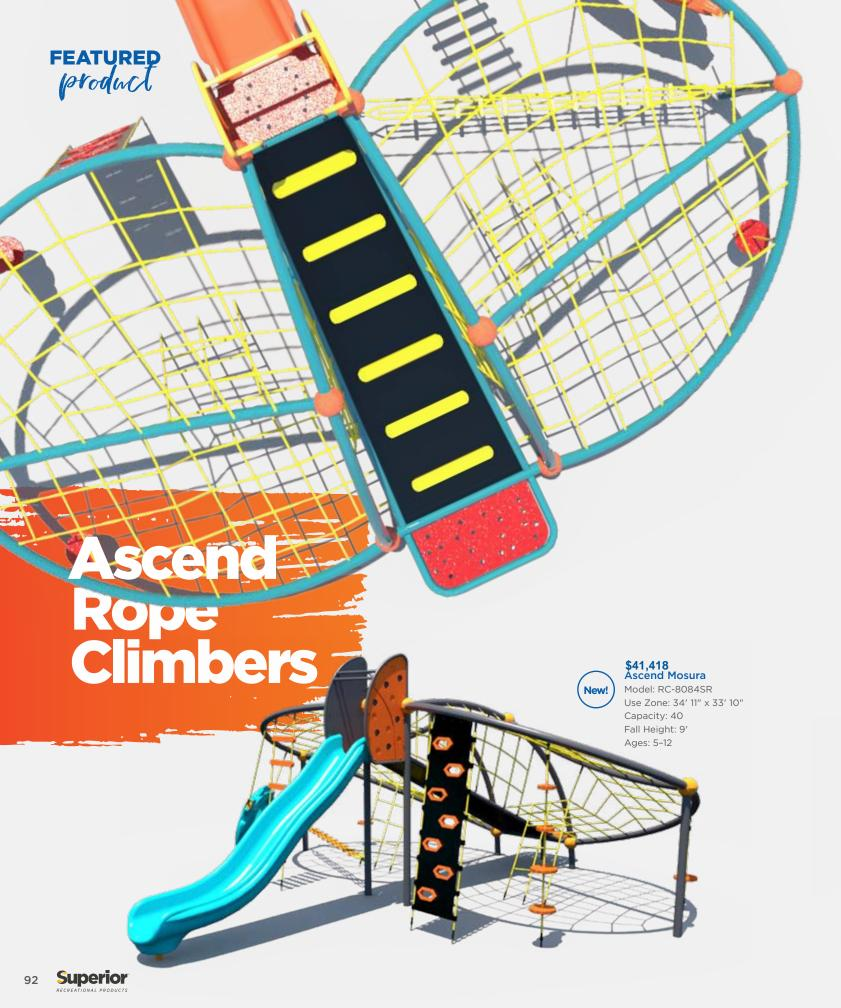
Use Zone: 14′ 5″ x 19′ 6″

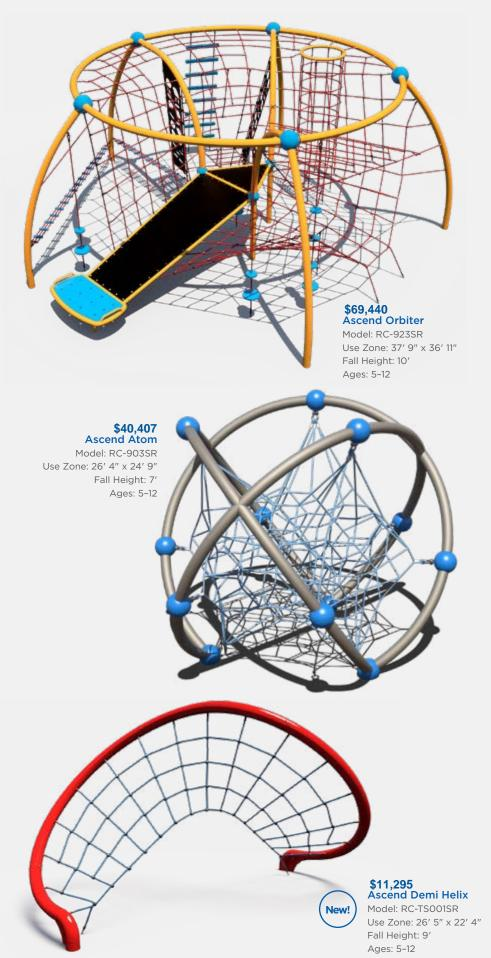




MODEL	AGES	CAPACITY	USE ZONE	FALL HEIGHT	MOUNTING
Seedling	6-23 Months	8-10	13′ 7″ × 13′ 5″	1′ 10″	Ground Spike or Anchor Bolt
Super Sprout	6-23 Months	6-8	14′ 2″ x 10′ 5″	1′ 3″	Ground Spike or Anchor Bolt
Sapling	6-23 Months	15-25	14′ 5″ x 19′ 6″	1′ 10″	Ground Spike or Anchor Bolt

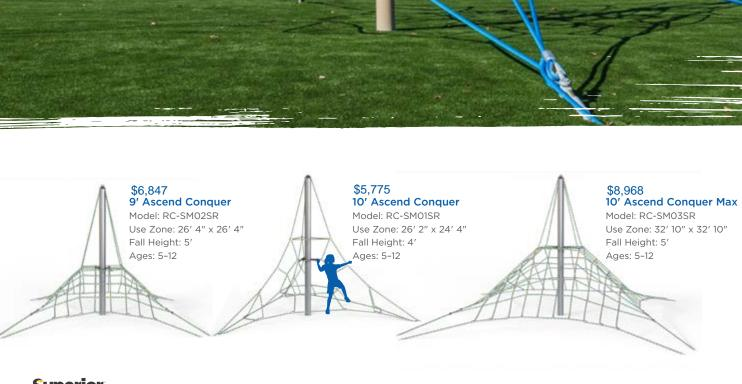














Fall Height: 10' Ages: 5-12



Ascend Spire Model: RC-8075 Use Zone: 29' x 36' Fall Height: 14' Ages: 5-12



Ascend Thrill Tower 2 Model: RC-X2-MSR Use Zone: 23' 3" x 22' 11" Fall Height: 10'

Ages: 5-12

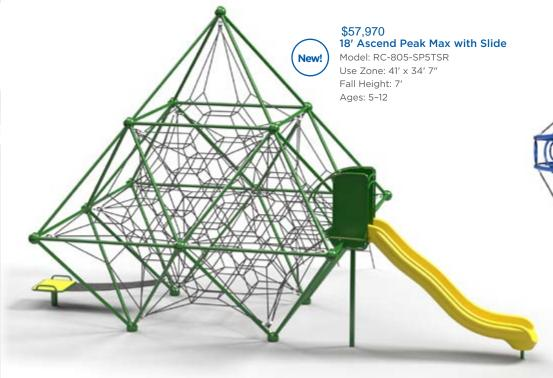




\$43,513 Ascend Thrill Swirl Tower Model: RC-1701-SR Use Zone: 24' x 24' Fall Height: 9' Ages: 5-12 Use Zone: 33' 4" x 22' 4"

\$31,920 Ascend Helix Model: RC-TS006SR Fall Height: 9' Ages: 5-12









Model: RC-1200SR Use Zone: 18' 7" x 18' 7" Fall Height: 4' Ages: 5-12

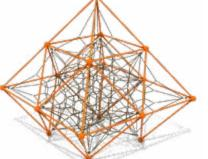


Model: RC-2000-FSR Use Zone: 22' 10" x 22' 10" Fall Height: 7' Ages: 5-12



\$19,840 14' Ascend Web Whirl Model: RC-2100-FSR Use Zone: 22' 10" x 22' 10" Fall Height: 10' Ages: 5-12





\$40,807 18' Ascend Peak Max

Model: RC-805SR Use Zone: 29' 2" x 29' 2" Fall Height: 6' Ages: 5-12



\$16,919 14' Ascend Peak Model: RC-802SR Use Zone: 25' 10" x 25' 10"

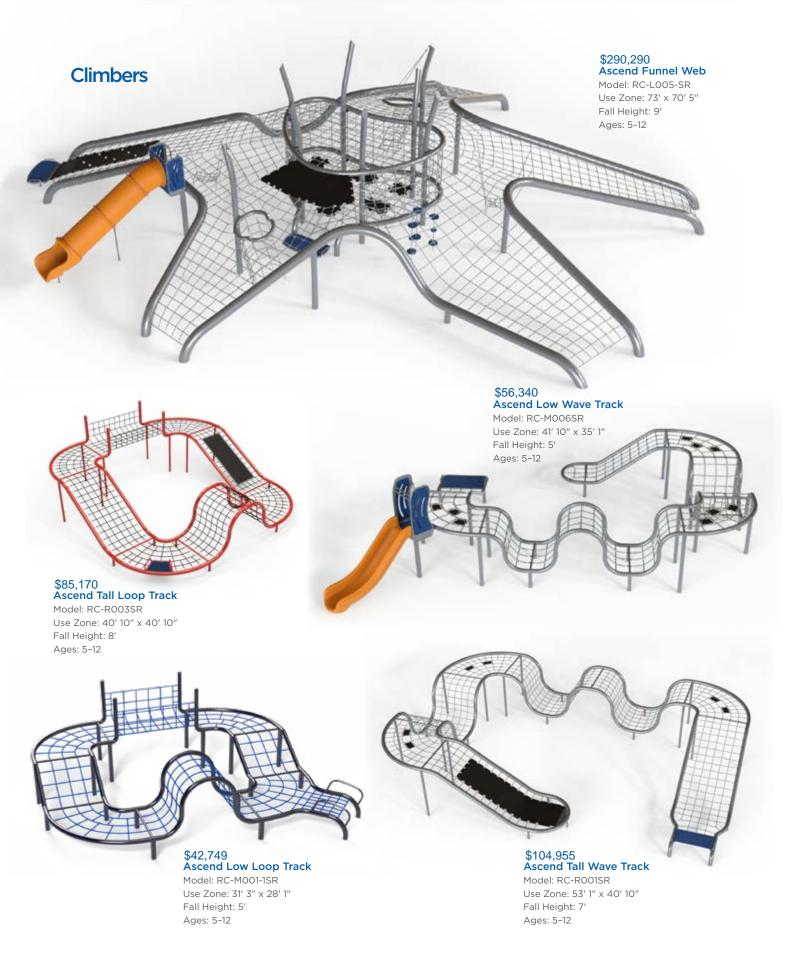
Fall Height: 8' Ages: 5-12




\$27,800 12' Ascend Peak Model: RC-808SR Use Zone: 24' 8" x 24' 8" Fall Height: 8' Ages: 5-12

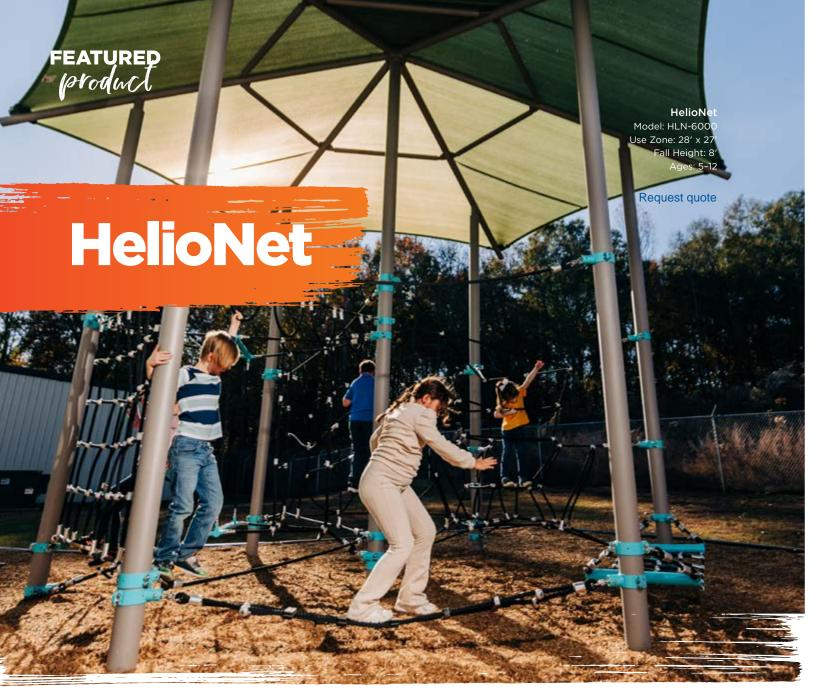


\$18,506 Ascend Gateway Model: RC-9001SR Model: RC-909SR Use Zone: 38' 9" x 15' 2" Use Zone: 25' 6" x 25' 6" Fall Height: 7' Ages: 5-12







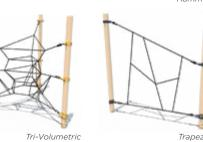


Choose a Pre-Configured Design or Customize Your Own HelioNet

- 1 Choose a Hexagon or Square Shape
- 2 Choose Your Components








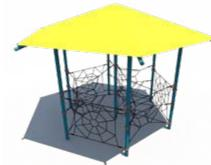




Tight Rope with Loop Line



With Shade





HelioNet Model: HLN-6001 Use Zone: 28' x 26'

Fall Height: 8' Ages: 5-12

Request quote

Without Shade Without Shade Options Not Customizable



\$41,423 Ascend Quest 8 Course

Model: RC-A008SR Use Zone: 34' 7" x 32' 5" Fall Height: 7' Ages: 5-12



Use Zone: 45' 3" x 26' 8" Fall Height: 7' Ages: 5-12



\$25,002 Ascend Quest 7 Course Model: RC-A007SR Use Zone: 26' 8" x 26' 8"

Fall Height: 7' Ages: 5-12



Model: HLN-4002 Use Zone: 20' x 20'

Fall Height: 7' Ages: 5-12

Request quote

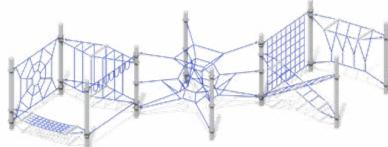
New!



Model: HLN-4003 Use Zone: 20' x 20' Fall Height: 7'

Ages: 5-12

Request quote



\$46,185 Ascend Quest 9 Course

Model: RC-A009SR Use Zone: 44' 5" x 42' 3" Fall Height: 7' Ages: 5-12



\$63,879 Ascend Quest 14 Course Model: RC-A014SR

Use Zone: 44' 5" x 43' 2" Fall Height: 7' Ages: 5-12



Model: RC-A015SR Use Zone: 56' 2" x 39' 4"

Fall Height: 7' Ages: 5-12

Climbers








\$6,210 **Hump**

Model: 87000020XX Use Zone: 24' x 24'



\$2,527 Tri-Pent

Height: 4'

Ages: 5-12



\$4,985 Half Arch Model: 87000014XX Use Zone: 26' x 20' Height: 5' Ages: 5-12



\$4,676

Mini Half Dome Model: 87000023XX Model: 87000026XX Use Zone: 21' x 21' Use Zone: 20' x 18' Height: 6'

Ages: 5-12



Mini Arch Model: 87000011XX Use Zone: 20' x 17' Height: 4' Ages: 5-12



\$11,644 Half Dome Model: 87000024XX Use Zone: 27' x 20' Height: 10' Ages: 5-12



Wiggle Walk Bubble Trek Model: TFR0750XX

Use Zone: 38' x 16' Fall Height: 7' Ages: 5-12


\$7,072

Ages: 5-12

Bubble Storm Climber

Model: EFR0160XX


Use Zone: 22' x 22'



\$11,353 Model: EFR0070XX Use Zone: 26' x 26'

8-Section Bubble Wall Circle

\$5,785 4-Section Bubble Wall Model: EFR0068XX Use Zone: 14' x 30' Ages: 5-12 Ages: 5-12



\$4,998 4-Section Short Bubble Wall

Model: EFR0158XX Use Zone: 14' x 30' Ages: 2-5

Model: TFR0751XX

Use Zone: 38' x 16'

Fall Height: 7'

Ages: 5-12







\$12,057 **Mole Hill**

Height: 6'

Ages: 5-12

Model: 87000010XX

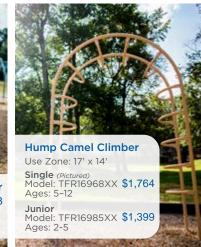
Use Zone: 26' x 26'



Climbers













\$4,783 Fire Station Climber Model: TFR05580XX

Model: TFR05580X Use Zone: 26' x 26' Ages: 5-12



\$4,358 Moon Crater

Model: TFR0655XX Use Zone: 21' x 21' Height: 4 ½' Ages: 2-12 Only available in Colors Shown



\$1,055 Parallel Bars

Model: 90000001XX Ages: 2-5, 5-12



\$7,837 Lateral Rock Wall Model: RECF0043XX

Use Zone: 21' x 13' Ages: 5-12



Chain Climbing Wall

Use Zone: 20' x 12' Ages: 5-12

3.5" Post Model: 90007103XX **\$2,524**

5" Post Model: 90007003XX **\$2,513**



\$7,694 Vertical Spider Net Climber

Model: EFR0103XX Use Zone: 21' x 12' Fall Height: 9' Ages: 5-12



\$5,577 Hex Net Climber

Model: EFR0109XX Fall Height: 4' Use Zone: 20' x 19' Ages: 5-12

Overhead Ladders







\$5,344 Trapeze Ring

Model: AFR0098XX Use Zone: 16' x 21' Ages: 5-12



\$5,378 10' Track Glide Model: AFR0165XX Model: AFR0118XX

Use Zone: 16' x 21' Ages: 5-12



Three Wheel Swinger Model: AFR0116XX

Use Zone: 16' x 21' Ages: 5-12



\$6,788 **360° Orbital Ladder**

Model: EFR0072XX Use Zone: 23' x 21' Ages: 5-12



\$5,312 Loop Rung

Model: AFR0104XX Use Zone: 16' x 21' Ages: 5-12



\$4,945 Wavy Rung

\$5,712

Over Under

Ages: 5-12

Use Zone: 21' x 18'

Model: AFR0114XX Use Zone: 16' x 21' Ages: 5-12



\$2,912 \$1,878 ADA Horizontal Ladder Jr. Horizontal Ladder

Model: TFR16928XX Use Zone: 23' x 16' Ages: 5-12



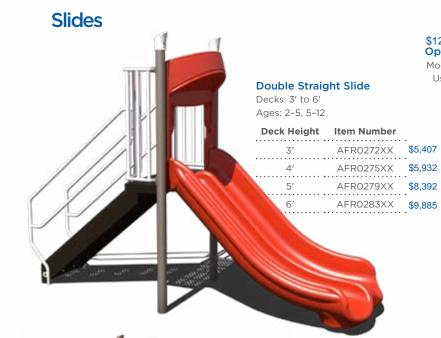
Model: 90009000XX Use Zone: 24' x 15' Ages: 5-12



Chin Bar

Ages: 5-12

1 Bar: AFR0039XX \$1,042 2 Bars: AFR0122XX \$1,590 3 Bars: AFR0124XX \$2,360



Single & Double Turn Slide

Left Config.: 4' Deck Height Right Config.: 3' to 5' Deck Heights

Ages: 2-	-5, 5-1	2		
Deck He	eight	Curves To	Item Numbe	er
3′		Right	AFR0273X>	\$5,407
4′		Left	AFR0276X>	\$5,999
		Right	AFR0277X>	⁽ \$5,999
		Right	AFR0280X	·\$7,528
5'		Right Turn Double	AFR0281XX	

\$12,012 Open Spiral Slide Model: AFR0243XX Use Zone: 18' x 25'

Height: 6'

Ages: 5-12



Single Straight Slide

Decks: 3' to 8' Ages: 2-5, 5-12

	Item Number	Deck Height
\$5,225	AFR0271XX	3′
\$5,530	AFR0274XX	4'
\$7,290	AFR0278XX	5′
\$8,743	AFR0282XX	6′
\$10,79	AFR0284XX	8′



Single Stainless Steel Slide

Decks: 3' to 8' Ages: 2-5, 5-12

	Item Number	Deck Height
\$5,49	AFR0285XX	3′
\$6,18	AFR0286XX	4′
\$8,18	AFR0287XX	5′
\$9,79	AFR0288XX	6′
\$11,9	AFR0289XX	8′




Double Stainless Steel Slide

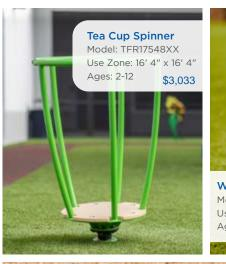
Decks: 3' to 8' Ages: 2-5, 5-12

	Item Number	Deck Height
\$7,037	AFR0290XX	3′
\$8,419	AFR0291XX	4′
\$10,81	AFR0292XX	5′
\$12,62	AFR0293XX	6′
\$15.53	AFR0294XX	8′

Motion Motion



















Model: TFR0684XX Use Zone: 21' x 14' Ages: 2-5, 5-12



\$1,793 Surf Rider Model: 90018002XX Use Zone: 14' x 17' Ages: 5-12



\$4,299 Hurricane Spinner Model: TFR16610XX Use Zone: 18' x 18' Ages: 5-12



\$2,022 Spin About Model: TFR08714XX Use Zone: 14' x 14' Ages: 5-12 (Also available in Sports Themes)



Gravity Bowl Model: PLD0005XX Use Zone: 14' 9" x 14' 9" Ages: 2-12



\$5,068 Aero Whirl Model: PLD0007XX Use Zone: 23' x 23' Ages: 5-12



\$4,859 Spinner Model: PLD0004XX Use Zone: 14' x 14' Ages: 2-12




\$14,238 **Orbit** Model: PLD0009XX Use Zone: 18' x 18' Ages: 5-12

Motion Motion





















Shuttle Rider Model: TFS0047XX Use Zone: 17' x 17' Ages: 2-5



Motorcycle Rider Use Zone: 17' x 17' Ages: 2-5 **1 Seat:** TFS0025XX **\$2,287** Ages: 2-12 **2 Seat:** TFS0023XX **\$2,973**



\$1,161 Wally the Whale Rider Model: 90018201XX Use Zone: 17' x 17'



\$1,161 Freddie the Frog Rider Model: 90018202XX Use Zone: 17' x 17' Ages: 2-12



Pig Rider Model: TFS0027XX Use Zone: 17' x 17' Ages: 12-23 Months, 2-5



Alligator Rider Model: TFR0510XX Use Zone: 17' x 17' Ages: 2-5



\$3,051 Turtle Rider Model: TFS0048XX Use Zone: 17' x 17' Ages: 2-5, 5-12



\$2,287 **Bear Rider** Model: TFS0020XX Use Zone: 17' x 17' Ages: 12-23 Months, 2-5




\$2,287 Stegosaurus Rider Model: TFS0032XX Use Zone: 17' x 17' Ages: 12-23 Months, 2-5



Lion Rider Model: TFS0028XX Use Zone: 17' x 17' Ages: 12-23 Months, 2-5









Swing Frames & Zip Line

Single Post Swing Frames

Constructed from 5" (without shade) or 65%" (with shade) diameter steel, these frames feature an 8' height and are available with or without shade. Version with shade is IPEMA Certified and ASTM F1487-17 Compliant.

Without Shade

Bays	Item Number	Use Zone	
1	TFR0622XX	24' x 32'	\$2,084
2	TFR0623XX	36′ x 32′	\$3,720
3	TFR0624XX	47' x 32'	\$5,507
4	TFR0625XX	59′ x 32′	\$7,292
Add-A-Bay	TFR0627XX	Add 11' x 32'	\$1,825

With Standard Shade

Bays	Item Number	Use Zone	
1	RSW23516G	24' x 32'	\$9,246
2	RSW3516G	36′ x 32′	\$13,473
3	RSW46516G	47′ x 32′	\$17,963
4	RSW5816G	58′ x 32′	\$22,454



Add-On Cantilever Swing

Our Cantilever Swing is an add-on swing option for our Single Post Swing Frame Without Shade. Product includes a bucket seat, fittings, and a horizontal arm.

Model: EFR0150XX Model: EFR0148XX \$1,519

Ages 6-23 Months Ages 24-47 Months \$1,519

Arch Swing Frame For Traditional Swing Seats

Bays	Item Number	Use Zone				
1	TFR3501XX	24' x 32'	\$2,738			
2	TFR3502XX	36′ x 32′	\$4,222			
3	TFR3503XX	48′ x 32′	\$5,702			
4	TFR3504XX	58′ x 32′	\$7,185			
Add-A-Bay	TFR3500XX	Add 11' x 32'	\$1,494			
1	EFR0116XX	24' x 32'	\$4,015			
2	EFR0117XX	36′ x 32′	\$6,573			
3	EFR0118XX	48′ x 32′	\$9,135			
4	EFR0119XX	58′ x 32′	\$11,687			
Add-A-Bay	EFR0120XX	Add 11' x 32'	. \$2,568			
	1 2 3 4 Add-A-Bay 1 2 3 4	1 TFR3501XX 2 TFR3502XX 3 TFR3503XX 4 TFR3504XX Add-A-Bay TFR3500XX 1 EFR0116XX 2 EFR0117XX 3 EFR0118XX 4 EFR0119XX	1 TFR3501XX 24' x 32' 2 TFR3502XX 36' x 32' 3 TFR3503XX 48' x 32' 4 TFR3504XX 58' x 32' Add-A-Bay TFR3500XX Add 11' x 32' 1 EFR0116XX 24' x 32' 2 EFR0117XX 36' x 32' 3 EFR0118XX 48' x 32' 4 EFR0119XX 58' x 32'			

For Tire Swings

Our tire swing frame is made from 5" steel tubing.

Bays	Item Number	Use Zone	
1	90015991XX	22' x 28'	\$4,235
2	90015992XX	22' x 44'	\$7,001
3	90015993XX	22′ x 59′	\$9,766
4	90015994XX	22' x 74'	\$12,531
Add-A-Bay	90945900XX	Add 11' x 22'	\$2,777

Standard Swing Frames

Constructed from 2 3/8" galvanized steel tubing with cast aluminum junctions, these swing frames feature an 8' or 10' height. The part numbers below are for galvanized frames. To order a powder coated frame for an upcharge, replace "XX" with "PC" in the part number.

Available in an 8' height only.

			- / /	1
	Bays	Item Number	Use Zone	
\$1,575	1	90015401XX	25' x 32'	
\$2,208	2	90015402XX	36' x 32'	
\$3,123	3	90015403XX	47' x 32'	/
\$1.016	Add-A-Bay	90915400XX	Add 11' x 32'	,

Tri-Pod

	Height	Bays	Item Number	Use Zone
\$2,167		1	90015301XX	33' x 32'
\$2,528	8′ •	2	90015302XX	45′ x 32′
\$3,540	8 .	3	90015303XX	56′ x 32′
\$1,022	A	Add-A-Bay	90015300XX	33' x 32'
\$1,732		1	90015311XX	36′ x 40′
\$2,695	10′ •	2	90015312XX	47′ x 40′
\$3,774	10	3	90015313XX	58' x 40'
\$1.095	A	Add-A-Bay	90015391XX	Add 11' x 32'

Inclusive Team Swing

	Frame	Standard	Add-A-Bay	١
\$4,264	3.5"	PLD0018XX	PLD0019XX \$3,786	1
\$5,492	5″	PLD0021XX	PLD0022XX \$4,264	↲



Zip Line

Ages: 5-12 **\$24,752 75' Length**

Model: EFR0132XX Use Zone: 105' x 22'









Swing Seats & Accessories



See Me Swing

The See Me Swing is designed to allow adult and child to swing while

Ages 6-23 Months

Model: TFR0660XX \$2,299 Bucket Seat Only Available in Black

Ages 24-47 Months

Model: TFR0662XX **\$2,299**



Belt Seats

Our molded belt seats feature galvanized triangle hardware and high carbon steel spring inserts to resist vandalism. Available in red, yellow, green, blue, black, and tan. Galvanized or yellow PVC coated chain is available. Sold as a set of two.

Chain Type	Chain Link	Item Number	
Galvanized	8′	90015108XX	\$273
	10′	90015110XX	\$293
Yellow PVC	8′	90015208XX	\$550
	10′	90015210XX	\$654



Bucket Seats

Our full bucket seats feature high backs and full stainless steel inserts. These seats are available as for ages 24-47 months with 54" chains in red, yellow, green, blue, or black. Sold as a set of two.

hain Type Item Number		
Galvanized	000101007171	\$558
Yellow PVC	90015230XX	\$765



Tire Swing Seats

Our Tire Swing Seat includes one tire and all galvanized chains and hardware. Order one item number per bay. Tires are made from durable, black roto-molded plastic. Model: TFR0612XX \$528



Inclusive

Inclusive Swing Seat Set

This seat is designed for children aged 2-5 or 5-12 who need support to maintain a seated position. Each seat comes with galvanized chain. Available in any roto-molded plastic color with a yellow or beige brace. Ages 2-5 version pictured. Ages 5-12 does not feature leg support tabs.

Ages	Item Number	
2-5	BSIS-25	\$932
5-12	BSIS-512	\$932



Beveled Swing Mat 40" x 40" x 1 ½" Model: WM-05

\$1,189 **Spinner Mat**

8' Octagon 6" Inch Center Hole Model: TFR0718XX





\$2,784 Soccer Goals Set

Ages: 2-12 Dimensions: 12' x 6' Height Includes Two Goals with Nets Replacement Nets MSC-1585XX \$613



Replacement Triple Toss TRT-03 \$578

\$487


Tether Ball Model: 60019301XX Ages: 2-12


Replacement Ball with Cord Standard Ball 60019311XX \$86 Fireball 60019411XX \$122



Nature-Inspired Play

Nature-Inspired Play & Balance





























Half Play Spheres

Ages: 2-5, 5-12 Required Mounting Kit Sold Separately. In-Ground Mounting Kit: TFR0716XX

	Surrace	Mounting	KIT: TERU/T/XX	
	Style	Size	Item Number	
		14"	TFR0704XX	\$626
	Half	20"	TFR0706XX	\$914
		28"	TFR0708XX	\$1,491
Full		14"	TFR0705XX	\$876
	Full	20"	TFR0707XX	\$1,462
			TFR0709XX	\$2,615



Ages: 2-5, 5-12 (Depending on Installation Height)

	Style	Length	Use Zone	Item Number	
-	Zig-Zag	9.75′	15′ x 22′	90021016XX	\$722
	Straight	6′	13′ x 18′	90021006XX	\$576
	Straight	8′	13' x 20'	90021008XX	\$621
			• • • • • • • • • • • • • • • • • • • •		• •




Lily	Pad	Walk
Ages	s: 2-5	, 5-12

Use Zone	Item Number	
N/A	TFR14881XX	\$397
15′ x 12′	90021200XX	\$940
15′ x 18′	90021100XX	\$1,55°
	N/A 15' x 12'	N/A TFR14881XX 15' x 12' 90021200XX


Model: 5TSL

Ages: 2-12


Musical Instruments

















Musical Instruments



Solo with Aluminum Keys Model: TFR0745XX Includes In-Ground Mount Kit



Solo with Fiberglass Keys Model: TFR0746XX Includes In-Ground Mount Kit



Composer Model: TFR0748XX Includes In-Ground Mount Kit



Additional Mallets Sold Separately

Inclusive Mallets Also Available

Model: TFR0747XX Includes In-Ground Mount Kit



Harp \$5,889 Model: HRP-IG-SRP Includes Surface/In-Ground Mount



Melody \$2,439 Model: MELD-#-REC-SRP In-Ground or Surface Mount



Calypso Model: CPSO-#-IG-SRP Green (G) or Gray (S) Posts



Model: SWRL-#-REC-SRP In-Ground or Surface Mount



\$6,239 Imbarimba Model: IMBA-#-REC-SRP In-Ground or Surface Mount



Pegasus Model: PEG-#-REC-SRP In-Ground or Surface Mount



Griffin Model: GRIF-#-REC-SRP In-Ground or Surface Mount



Pagoda Bells Model: PBEL-IG-REC-SRP Includes In-Ground Mount



Model: MRAY-IG-SRP Includes Surface/In-Ground Mount



Rhythm Model: RHYT-#-REC-SRP In-Ground or Surface Mount



Tenor Tree Model: TREE-#-SRP In-Ground or Surface Mount



Caterpillar \$4,305 Model: CATR-#-SRP In-Ground or Surface Mount

Dramatic Play

Deluxe Gas Station Facade Model: PS3-26835 Ages: 2-5, 5-12 \$7,193



a pair of Talk Tubes, and three Traffic Signs

Rubber track and Ground Level Arch Bridge not included.



Trike Shed Model: RECF0081XX



Standard Gas Station Facade Model: 90000004XX Ages: 2-5, 5-12



Ground Level Arch Bridge Model: AFR0008XX Ages: 2-12

Talk Tube Ages: 2-5, 5-12 Mount: In-ground 3.5" Post: TFR04700XX \$799 **5" Post:** TFR04699XX **\$913**

Traffic Signs



\$487 Railroad Crossing Model: TFR12150XX Size: 24" x 24"



Traffic Light Model: TFR16072XX Size: 10" x 32"



Stop Model: TFR08297XX Size: 24" x 24"



Yield Model: TFR09022XX Size: 241/4" x 241/4"



No Parking Model: TFR12151XX Size: 20" x 24"

Dramatic Play











School Bus

Spring Mounted: 46515* \$13,699 Post Mounted: 49221 \$13,777 Ages: 2-5

*Use Zone: 20' x 16'

Lifeguard Vehicle Model: TFR0653XX

Ages: 2-12 Clearance Zone: 17' x 13'



Ambulance

Spring Mounted: 46520 **\$14,558** Post Mounted: 47507 \$13,662

Ages: 2-5 Use Zone: 20' x 16'




\$12,252

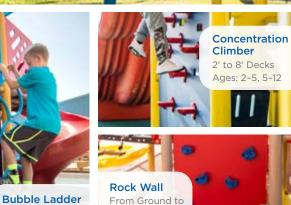
Off-Road Truck Model: 49222

Ages: 2-5 Clearance Zone: 16' x 11'

What's the difference between a use zone and a clearance zone? A use, or safety, zone is the amount of required clear space around play equipment. A clearance zone is the suggested amount of clear space when no use zone is required.







Deck 2' to 8'

Ages: 2-5, 5-12



4', 6', 8' Decks

Ages: 2-5, 5-12



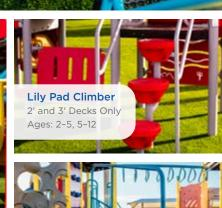


Up to 4' Decks Ages: 2-5, 5-12















Delta Arch Climber 4', 5', and 6' Decks Only Ages: 5-12



Ages: 2-5, 5-12

Delta Mountain Climber Tetra Double Climber 3' to 6' Decks Ages: 2-5, 5-12

3' to 6' Decks Ages: 2-5, 5-12



3' to 8' Decks Ages: 2-5, 5-12



Lava Climber New! 3' to 6' Decks Ages: 2-12



3' to 4' Decks Ages: 2-12



Arch Plank Climber New! 4' Decks Only



Tree Climber 2' to 8' Decks Ages: 2-5, 5-12



Sliding Pole 2' to 6' Decks Ages: 5-12



Sail Climber 3' to 8' Decks Ages: 2-5, 5-12



Vertical Ladder 2' to 8' Decks Ages: 2-5, 5-12



Quick Climber 2' to 8' Decks Ages: 2-5, 5-12



Zipper Climber 3' to 8' Decks Ages: 2-5, 5-12



Man Hole Climber 2' to 8' Decks Ages: 5-12



Disk Climber Deck Must Be Even or Higher Than Top Disk Ages: 2-5, 5-12



Ribbon Climber 3' to 8' Decks Ages: 5-12



Ring Climber 3' Decks Only Ages: 2-5, 5-12



2' to 5' Decks Ages: 2-5, 5-12




PVC Cargo Net Climber Hex Net Climber 4' to 6' Decks Ages: 2-5, 5-12 Black Netting Only


Climbers Bridges & Deck Connectors










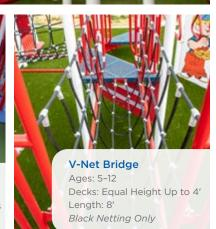













Circular Net Bridge

Decks: Equal Height Up to 4'

Ages: 5-12

Length: 8' Black Netting Only









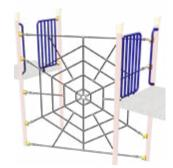




Cargo Net Bridge Ages: 5-12 Decks: Max deck height is 4'. Can have transition decks up to 36". Length: 8' Black Netting Only



Catwalk Net Bridge Ages: 5-12 Decks: Equal Height Up to 4' Length: 8' Black Netting Only




Vertical Spider Net Bridge Ages: 5-12 Decks: Up to 4' Black Netting Only




Hex Net Bridge Ages: 5-12 Decks: Max deck height is 4'. Can have transition decks up to 36". Length: 8' Black Netting Only

Bridges & Deck Connectors









Ages: 5-12 Decks: Unequal Height (36" and 48") Length: 11'



90° Bridge Ages: 2-12 Decks: 2' to 8' Heights




Rock Face Traverse Link New! Ages: 5-12 Decks: 4' Length: 8'



Inclined 2' Bubble Tunnel Ages: 2-12 Decks: Unequal Height Length: 4'




Ages: 5-12 Decks: 1' to 4' Heights Length: 8'



Challenge Bridge Ages: 5-12 Decks: 2' to 2 ½' Heights Length: 8'



Arch Bridge Transition Ages: 2-12 Decks: Unequal Height (1' Elevation) Length: 4'




Straight Crawl Tunnel 4', 6', and 8' Lengths Ages: 2-5, 5-12 Available for 5" Posts with 48" Decks or 3.5" Posts with 46.5" Decks



Inclined Crawl Tunnel 12" and 24" Incline Ages: 2-5, 5-12 Decks: Unequal Height Available for 5" Posts with 48" Decks or 3.5" Posts with 46.5" Decks



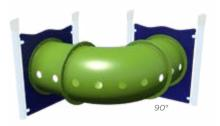
Squiggle Walk Bridge Ages: 5-12 Decks: 1' to 2 ½' Heights



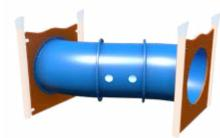
Funnel Bridge with HDPE Barriers Ages: 2-12 Decks: 2' to 8' Heights Length: 8'



Funnel Bridge with Mesh Barriers Ages: 2-12 Decks: 2' to 8' Heights Length: 8'



Curved Crawl Tunnel 60°, 90°, and 180° Curve Degrees Ages: 2-5, 5-12 Available for 5" Posts with 48" Decks or 3.5" Posts with 46.5" Decks



Zig-Zag Crawl Tunnel Left or Right Zig-Zag Ages: 2-5, 5-12 Decks: Equal Height Offset by 24" Available for 5" Posts with 48" Decks or 3.5" Posts with 46.5" Decks



Ages: 2-5, 5-12 Length: 8' Available for 5" Posts with 48" Decks or 3.5" Posts with 46.5" Decks

Length: 8'

Active Components









Curved Wheel Swinger

Climbing Wall

Straight, Curved

Ages: 5-12

Ages: 5-12



Curved Corner Trapeze Ring

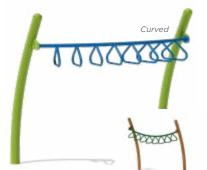
Ages: 5-12

Straight



Ages: 5-12

Inverted Arched

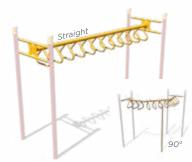


Tri-Rung Ladder

Arched, Inverted Arched, Curved


Ages: 5-12

Overhead Events



Tri-Rung

Straight, Zig-Zag, Wavy, 90°, Arched 8' or 12' (Straight Only) Length Ages: 5-12



Single & Double Trapeze Ring Straight and 90° (Single Only)

8' Length Ages: 5-12



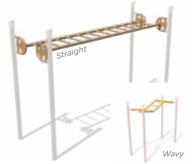
Loop Rung

Straight, 90° 8' Length Ages: 5-12



270° Circle Ring

Ages: 5-12



Rung

Straight, Zig-Zag, Wavy, 90°, Arched 8' or 12' (Straight Only) Length Ages: 5-12



Single & Double Arched Trapeze Ring

12' Length Ages: 5-12



Offset Straight Rung

14' Length

Ages: 5-12



Wavy Deep Rung

8' Length Ages: 5-12



360° Orbital

8' Length Ages: 5-12



3-Wheel Swinger

8' Length Ages: 5-12




Over Under

8' Length Ages: 5-12

Slides

















Curve Slide

Left Config.: 4' Deck Height Right Config.: 4' & 5' Deck Heights Ages: 2-5, 5-12 5' Double Curve Slide Also Available

Tri-Chute Slide

4' to 8' Deck Heights Multiple Configs. Ages: 2-5, 5-12

Spiral Chute Slide

8' Deck Height Ages: 5-12

Snake Chute Slide

6' to 8' Deck Heights Left and Right Config. Ages: 5-12

Double Entry Chute Slide

4' to 8' Deck Heights Multiple Configs. Ages: 2-5, 5-12



Over & Under Chute Slide

8' Deck Height Multiple Configs. Ages: 5-12

Straight Tube Slide 2' to 8' Deck Heights

Ages: 2-5, 5-12

90° Turn Tube Slide 2' to 8' Deck Heights

Left and Right Configs. Ages: 2-5, 5-12 Available for 5" Posts with 48" Decks or 3.5" Posts with 46.5" Decks

Zig-Zag Tube Slide

4' to 8' Deck Heights Left and Right Configs. Ages: 2-5, 5-12

Available for 5" Posts with 48" Decks or 3.5" Posts with 46.5" Decks



8' to 14' Deck Heights Left and Right Configs. Ages: 2-5, 5-12



Triple Bedway Slide

Decks: 5' Ages: 2-12



Roller Slide

5' Deck Height Ages: 2-12



Single Stainless Steel Slide

Decks: 3' to 8' Ages: 2-5, 5-12




Double Stainless Steel Slide

Decks: 3' to 8' Ages: 2-5, 5-12

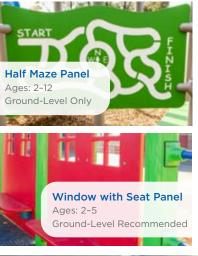
Ground-Based & Standard Activity Panels







Gear Panel Ages: 2-12















Tri-Yoke Panel Ages: 2-12



Radar Station Panel Ages: 2-12



Clock Panel Ages: 2-12



Radial Engine Panel Ages: 2-12



Bubble Panel Ages: 2-12



Animal Maze Panel Ages: 5-12



Race Car Panel Ages: 2-12



Window Panel Ages: 2-5 Ground-Level Recommended



Crawl Through Panel Ages: 2-12 Ground-Level Only



Slotted Panel Ages: 2-12



Starburst Panel Ages: 2-12



English to Spanish Ages: 2-12

Tic-Tac-Toe Panel Ages: 2-12





Driving Panel Ages: 2-12



Geo Panel Ages: 2-5



Alpha Panel Ages: 2-5



Braille Panel Ages: 5-12




State Panel Ages: 2-12 Available for All States



New! Ages: 2-12






Half Gear Panel Ages: 2-12 Ground-Level Only




Frog Crawl Through Panel Ages: 2-12 Ground-Level Only



Ball Toss Panel Ages: 2-12 Ground-Level Only



Back Spaceship Panel Ages: 2-12



Puppet Ages: 2-12



United States Map Panel Back Ages: 2-12



Fire Truck Engine Panel Back Ages: 2-12



Jump Panel For a 36" Deck Height



Monkey Panel Ages: 2-12



BUTTERFLIES FLUTTER

Butterfly Panel

Ages: 2-12

Snake Panel Ages: 2-12



Wonders of The World Finger Maze Panel Ages: 5-12



Alien Maze Panel



Ages: 2-5



Piano Panel Ages: 2-12

Back



Pipe Wall Ages: 2-12 With or Without Wheel



Pirate Hide & Seek Ages: 2-12

5 Panel Set



Din-O-Find Hide & Seek Ages: 2-12 4 Panel Set



Transportation Hide & Seek Ages: 2-12 5 Panel Set



Monster Hide & Seek Ages: 2-12 5 Panel Set



Pond Explorer* Ages: 2-12



Kaleidoscope Ages: 2-12



Spin Maze Ages: 2-12



4 In A Row* Ages: 2-12



Snake Tile Slide* Ages: 2-12

Solar Explorer*

Ages: 2-12



Fish Tile Slide* Ages: 2-12



Butterfly Tile Slide* Ages: 2-12



Frog Tile Slide* Ages: 2-12



Flower Explorer* Ages: 2-12



Spider Explorer* Ages: 2-12



an asterisk (*) can be double-sided. Pair two panels with an asterisk to create your own doublesided activity panel.





Integrated Composer Ages: 2-12

Ground-Level Only

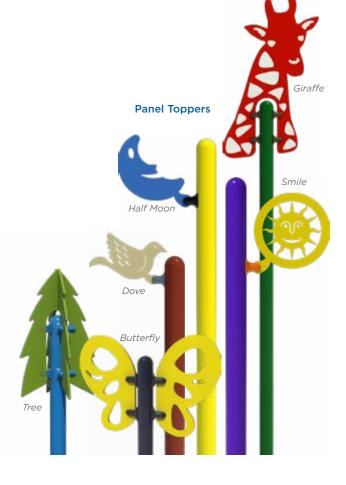


Toucan Panel

Ages: 2-12

Panel Accessories & Decks







Diagonal Deck For 3.5" and 5" posts




Half Hex Deck For 3.5" and 5" posts



Sun Deck For 3.5" and 5" posts Not for 46.5" openings Includes Gate or Gate and Steering Wheel



Rectangle Deck Available for 3.5" posts



Hex Deck For 3.5" and 5" posts



Square Deck For 3.5" and 5" posts



Triangle Deck For 3.5" and 5" posts



Transition Deck For 3.5" and 5" posts



Tower Deck For 5" posts



Hex Center Access Climb Deck For 5" posts

Ramps & Stairs




Sensory Ramp


Available for 5" Posts Only

Available Activities:

- Duo Musical Instrument
- Solo Musical Instrument
- Ball Maze
- Kaleidoscope
- Pond & Flower Explorer
- Frog Slide Tile
- 4 in a Row



ADA Ramp with Handrails Available for 5" Posts Only 6' or 12' Length Single or Double Width Available



ADA Ramp with Barriers Available for 5" Posts Only 6' or 12' Length Single or Double Width Available



Available for 5" posts 6' or 12' length Single Width Available



ADA Transition Station 3' and 4' Deck Heights Left and Right Configs.



Ground-to-Deck



Single Step 12" to 16" Deck Heights Available With or Without Handles



Deck-to-Deck ADA **Transition Stair** 12", 16", 24", 32", or 36" Elevation Change



Deck-to-Deck **Transition Stair** 21" and 33" Incline

Modular Shades Roofs









Shingle Square Roof For Square and Rectangle Decks



Ridge Square Roof For Square and Rectangle Decks



For Square and Rectangle Decks



Ridge Gable Roof For Square and Rectangle Decks



Shingle Hexagon Roof For Hexagon Decks



Eclipse Roof Side Accent Color Panel Available



Octagon Metal Roof New! For Octagon Decks



Square Shade

- For Square Decks
 12' Size
 Glide Elbow™ Fabric Release



Rectangle Shade

- For Rectangle Decks

 - Multiple Sizes
 For 3.5" Diameter Posts
 Glide Elbow™ Fabric Release



Hexagon Shade

- Varying Sizes For 5" Diameter Posts Glide Elbow™ Fabric Release



Octagon Shade

- For Triangle Decks Forming an Octagon

- 14' 4" Size
 For 5" Diameter Posts
 Glide Elbow™ Fabric Release



Crescent Shade

• 7' 4" x 5' 3" Size



Hexagon Pinwheel Shade

- For Multiple Deck Shapes
- 12' and 16' Sizes
 Glide Elbow™ Fabric Release
- Patented Design









Dueling Eclipse Shade









Top6

Safety Surfacing Types

Unitary Options

Poured In Place (PIP)

- Two-layer system
- High wear resistance
- Lower maintenance
- Great accessibility
- Add graphics and mix colors

Bonded Rubber

- :
- Made from recycled shredded rubber
 - Great accessibility
 - Medium wear resistance
 - Many color options

• Easy to repair

- **Rubber Tiles**
- Highly accessible
- High wear resistance
- Lower maintenance

Turf

- 4
- Looks like natural grass
- Impact layer and wear layer
- Medium wear resistance
- Low maintenance

Loose Fill Options


Loose Fill Rubber


- Made from recycled shredded rubber
- High wear resistance
- High impact attenuation rating
- Mold, animal, and insect resistant

Engineered Wood Fiber

- Economical initial cost
 Specifically for players
 - Specifically for playgrounds
- Requires regular maintenance
- Use of wear mats recommended











Order These If You're Purchasing a Steel Playground

These steel playground kit options include one timber and stake(s).

The 4' option includes 1 stake and the 6' option includes two stakes.

Length	Item Number	
4'	90022004XX	\$92
6'	90022006XX	
Border Cap	BMP-0002XX	

Order These If You're Purchasing a Recycled Playground Each item must be purchased separately.

Length	Item Number
4′	LT-4
6′	LT-6
Border Cap	BMP-0002XX
Timber Stake	LTH

4' x 8" Landscape Timber



Order This If You're Purchasing a Steel Playground Model: TFR0634XX

Includes Timber and Timber Stake

Order These If You're Purchasing a Recycled Playground Timber Model: LT-4-8 Stake Model: LTH

ADA Accessible Ramp System

Our ADA ramp systems allow for easier transitions into your timber-bordered play environment. Designed for timbers that are 12" high.



Order These If You're Purchasing a Steel Playground

	Item Number		Also Includes	
Full	TFR0592XX	120" x 43"	9 Stakes, 2 End Caps	\$1,913
Half			6 Stakes, 2 End Caps	

Order These If You're Purchasing a Recycled Playground

	Item Number		Also Includes
Full			9 Stakes, 2 End Caps
Half	TCF0077XX	60" x 43"	6 Stakes, 2 End Caps

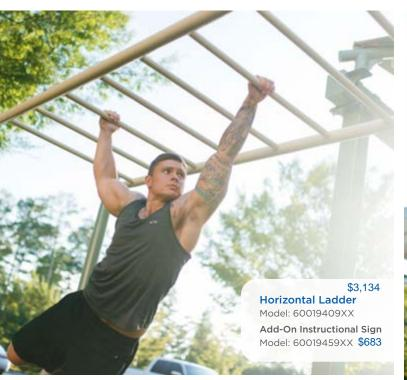
Age Safety Signs

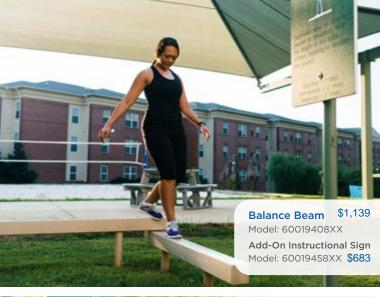
23 ½" x 15 ½" \$570 2-5: TFR19771XX \$570 2-12: TFR19772XX \$570 5-12: TFR19773XX






Fitness Equipment













Pull Up and Chin Up Bar Model: 60019403XX Add-On Instructional Sign Model: 60019453XX \$683



Model: 60019410XX Add-On Instructional Sign Model: 60019460XX **\$683**



Pull-Up and Dip Station Model: AFT14031XX


Add-On Instructional Sign Model: TFR0588XX \$683 In-Ground Kit Required: FIT14050XX \$854



\$1,368 Jump Touch Beam Model: 60019406XX Add-On Instructional Sign Model: 60019456XX **\$683**



\$1,269 **Stretching Post** Model: 60019404XX Add-On Instructional Sign Model: 60019454XX **\$683**



\$1,055 Parallel Bars Model: 60019401XX Add-On Instructional Sign Model: 60019451XX **\$683**



Model: AFT13972XX Add-On Instructional Sign Model: 60019457XX \$683 In-Ground Kit Required: FIT14050XX \$854

Fitness Course

\$2,573

Sit-Up Bench

\$19,042 Our 10 Station Fitness Course includes all the

equipment seen here, plus three signs that have instructions for each piece of equipment.

Model: 60019400XX

- Vertical Ladder
- Beam Jump
- Stretching Post
- Pull Up and Chin Up Bars Balance Beam
- Jump Touch Beam

• Sit-Up Bench

• Spring Up Bars

• Horizontal Ladder

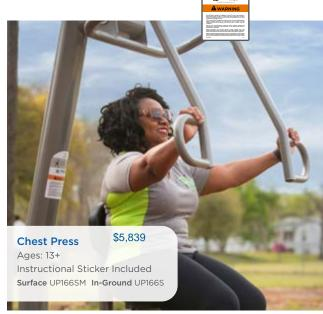
- 3 Large Instructional Signs



Fitness Equipment







Instructional Sign with Post & **Instructional Sticker**



Plyometric Box

Ages: 13+ Instructional Sign Included Heights Available:

\$1,120 6" Model: UP172 12" Model: UP173 \$1,118

\$1,172 18" Model: UP174 **24"** Model: UP175 **\$1,215**



Horizontal Chin-Up Station

Model: UP183 Ages: 13+

Instructional Sign Included



Balance Plank Station

Model: UP176 Ages: 13+

Instructional Sign Included



\$1,072 **Balance Board Station**

Model: UP177 Ages: 13+ Instructional Sign Included



Push-Up Station

Model: UP224 Ages: 13+

Instructional Sticker Included



Leg Press

Ages: 13+ Instructional Sticker Included Ages: 13+

Instructional Sticker Included Surface UP165SM In-Ground UP165S



\$8,130 Accessible Lat Pull Down

Ages: 13+

Instructional Sticker Included Surface UP180SM In-Ground UP180S



Accessible ADA Chest Press

Ages: 13+

Surface UP179SM In-Ground UP179S \$7,665

Instructional Sticker Included \$8,103



\$6,116 Sit-Up/Back Extension

Ages: 13+

Instructional Sticker Included Surface UP168SM In-Ground UP168S



\$6,925 **Recumbent Cycle**

Ages: 13+

Instructional Sticker Included

Surface UP215SM In-Ground UP215S



Hand Cycle Ages: 13+

Instructional Sticker Included Surface UP216SM In-Ground UP216S



Accessible ADA Hand Cycle Ages: 13+

Instructional Sticker Included Surface UP217SM In-Ground UP217S



Energy and Strength Wheels

Ages: 13+ Instructional Sticker Included Surface UP191SM In-Ground UP191S



Skill Trainer Model: UP354

Ages: 13+

Instructional Sticker Included



Assisted Balance Walk

Model: UP352

Ages: 13+ Instructional Sign Included



Assisted Step Trainer

Model: UP353 Ages: 13+

Instructional Sign Included



\$2,937 Assisted Step Around

Model: UP355 Ages: 13+

Instructional Sticker Included



Assisted Functional Trainer

Model: UP351 Ages: 13+

Instructional Sign Included

Dog Park Equipment









\$2,620 Nice Turn Model: RECF0013XX



\$1,756 Step Up Model: RECF0005XX





\$3,468 Through the Tunnel Model: RECF0004XX




\$3,450 Walk the Plank Model: RECF0015XX





\$2,176 Climb and Sit Model: RECF0002XX



\$896 Limbone, Anyone? Model: RECF0003XX



\$1,322 Hurdle Jump Model: RECF0007XX Sold as a set of 4



\$1,018 Jump Through Model: RECF0014XX



\$1,583 Let's Rest Model: RECF0009XX



\$846 **High Jump** Model: RECF0011XX

Dog Park Equipment Packages



Beginner course

Features:

- Discounted package pricing
- 32' x 37' recommended area
- Package includes Jump Through, Stepping Up, Let's Rest, Camel Hump Climber, Home Sweet Home, and Nice Turn



\$11,875 Dog's Best Friend

Model: RECF0017XX

- Features:
- Intermediate course • Discounted package pricing
- 28' x 33' recommended area
- Package includes Dog Log, Jump Through, Home Sweet Home, High Jump, Stepping Up, and Climb and Sit



\$12,285 Master Companion

Model: RECF0016XX

- Features: Advanced course
- Discounted package pricing
- 44' x 34' recommended area
- Package includes Through the Target, Dog Log, Walk the Plank, Limbone Anyone, Over and Under, and Home Sweet Home



\$8,704 Pawsitively Playful

Model: RECF0019XX Features:

- Small area course
- Discounted package pricing
- 30' x 27' recommended area
- Package includes Jump Through, Stepping Up, Home Sweet Home, and Nice Turn





\$21,470

Beggin' For More

Model: RECF0020XX

- Features:
- Large area course • 35' x 64' recommended area

\$28,357 Best in Show

Features:

Model: RECF0021XX

• Everything course

• 51' x 52' recommended area

Hurdle Jump and Leash Holder

• Package includes Camel Hump Climber,

Through the Tunnel, Home Sweet Home, Dog Log, Jump Through, Let's Rest, Walk the Plank, High Jump, Stepping Up, and Over and Under

















Complete Your Space

With Just One Company

Superior Shade

We offer shade structures for nearly every application. Shop our collection when looking for:

- Playground Shades
- Site Furnishing Shades
- Picnic Area Shades
- Bleacher Shades
 - And More!

Visit srpshade.com to learn more.

Superior Shelter

We offer shelter structures that provide protection from both the weather and the sun. Shop our collection when looking for:

- Picnic Pavilions
- Bleacher Covers
- Wayfinding Kiosks
 - And More!

Visit srpshelter.com to learn more.

Superior. Amenities

We offer a full line of benches, tables, and trash receptacles in a variety of styles.

Shop our collection when looking for:

- Tables
- Benches
- Trash Receptacles
 - Bike Racks
 - And More!

Visit srpsiteamenities.com to learn more.







SRPFX-50373





SRPFX-50372-01

Page 33

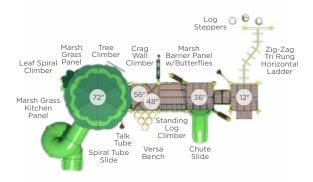




SRPFX-50043-R3

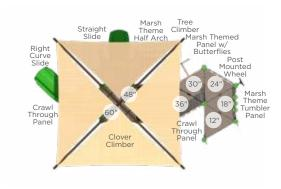
Page 33





SRPFX-50290





Play Structure Overhead Views

SRPFX-50218-R1



SRPFX-50302-R3



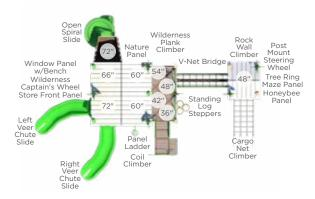
SRPFX-50108-R2

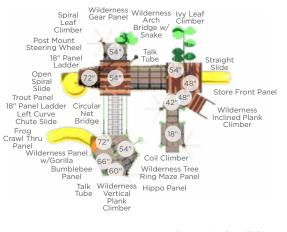
Page 35

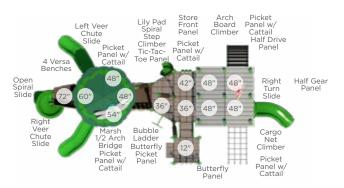


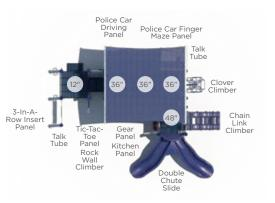
SRPFX-50333-01











SRPFX-50183

Page 36

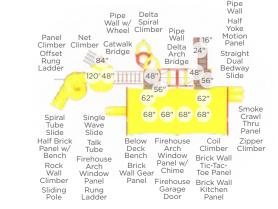




SRPFX-50303-03

Page 37

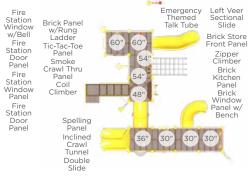




SRPFX-50162-03

Page 37



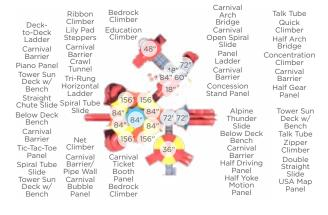


Dispatch Sign Panel Right Turn Slide Fire Engine Cab Panel w/Maze

Fire Engine Front Panel Fire Engine Cab Panel Panel Ladder Gear Panel Yoke Motion Pump Panel

SRPFX-50390-R1





Play Structure Overhead Views

SRPFX-50350

Page 38



SRPFX-50220-01

Page 39



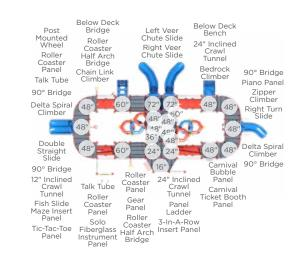
SRPFX-50222-02

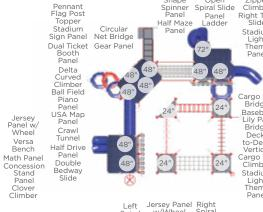
Page 39

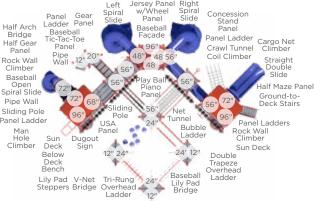


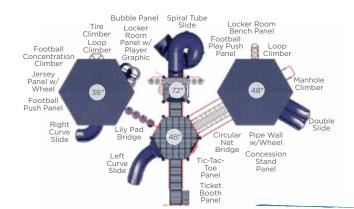
SRPFX-50240





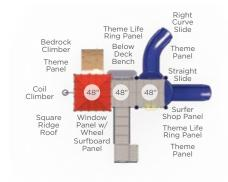






SRPFX-50078-R1

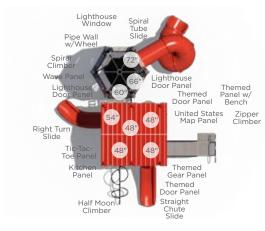
Page 40



SRPFX-50216

Page 41

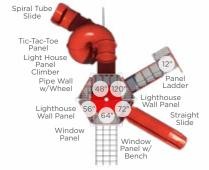




SRPFX-50234

Page 41

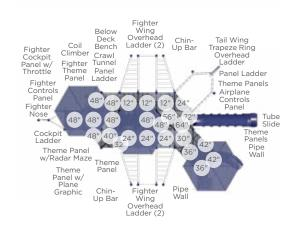




SRPFX-50308-S1

Page 42



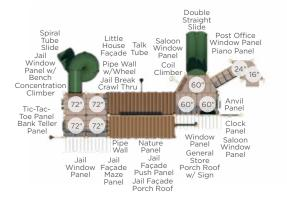


Play Structure Overhead Views

SRPFX-50074-R4

Page 42





SRPFX-50305





SRPFX-50309

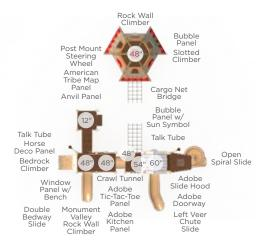
Page 43

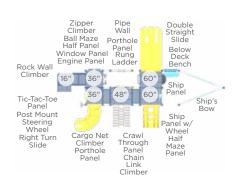




FX3-SHP212-001

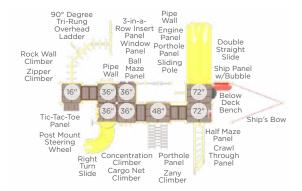






FX3-SHP512-001

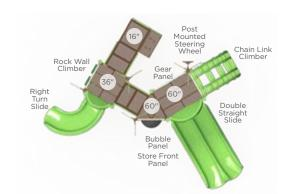




FX3-NAT212-004

Page 45

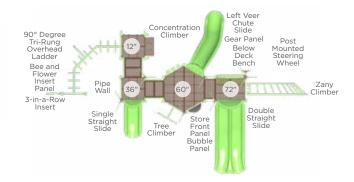




FX3-NAT512-008

Page 45

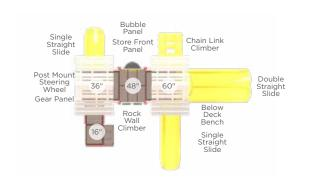




FX3-FRM212-001

Page 46

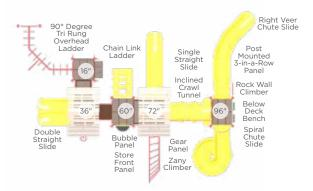




Play Structure Overhead Views

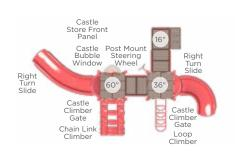
FX3-FRM512-001





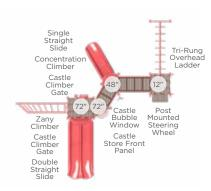
FX3-CAS212-001





FX3-CAS512-001 Page 47





FX3-WST205-001





FX3-WST212-001

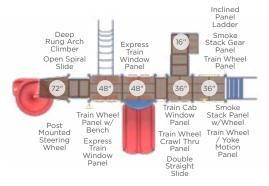




FX3-TRN212-001



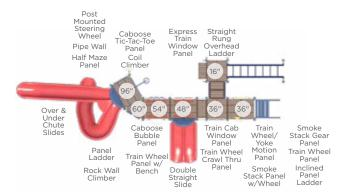




FX3-TRN512-001

Page 49





R3FX-30157-R1

Page 50

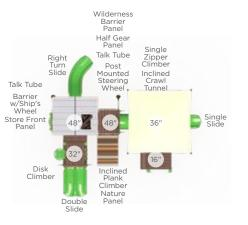




Play Structure Overhead Views

R3FX-30169

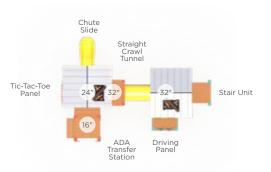




R3FX-30187

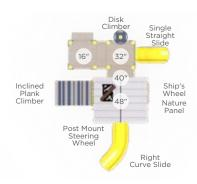
Page 51





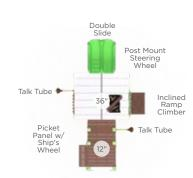
R3FX-30156





R3FX-30191





R3FX-30076-B



R3FX-30076-A-R2

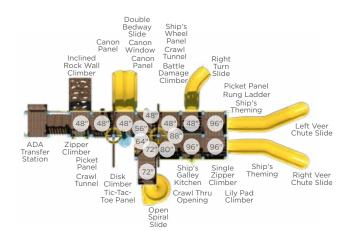



R3FX-30091-003

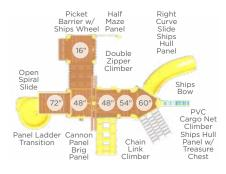
Page 53

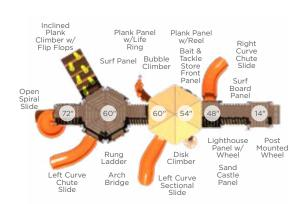
R3FX-30037-02







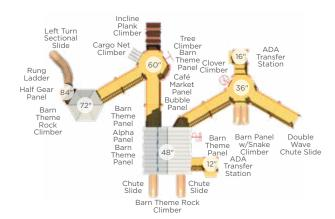




Play Structure Overhead Views

R3FX-30072-R1

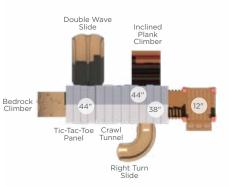




R3FX-30038-R1

Page 54





R3FX-30055-R4

Page 55



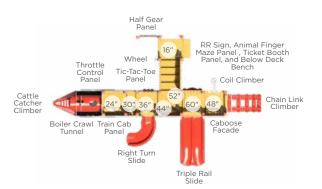
R3FX-30082-R2





R3FX-30093-003

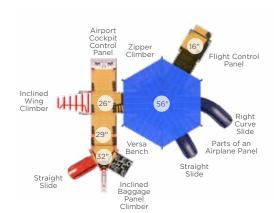




R3FX-30024-R1

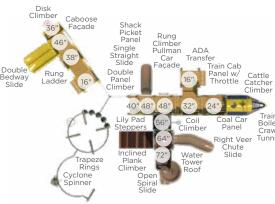
Page 56





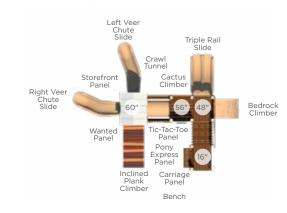
R3FX-30029-R2

Page 57



R3FX-30099





Play Structure Overhead Views





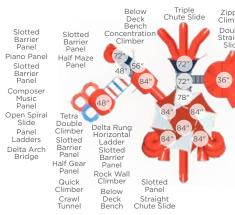
FXT-50000





FXT-50003





Climber
Slotted
Barrier
Panel
Half Yoke
Motion
Panel
Bubble
Panel
Solo
Fiberglass
Music
Panel Slotted
Barrier
Panel
Tic-Tac-Toe
Panel Center Access Ladder Below Deck Bench Cargo Net Climber

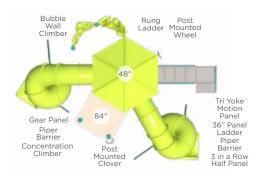
FXT-50023





FXT-50025

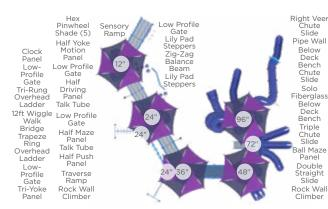




FXT-50015

Page 61





FXT-50012

Page 61

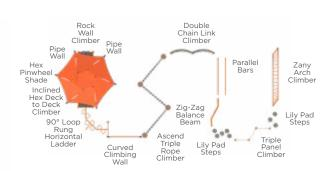




PS5-71362

Page 62



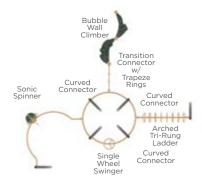


Play Structure Overhead Views

PA5-29292

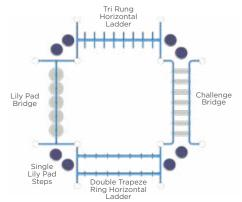
Page 63





PS5-70720

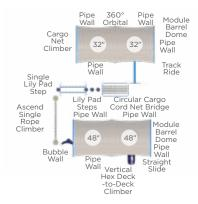




PS3-71361

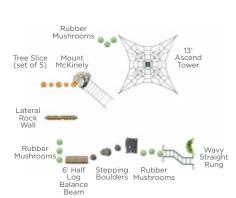
Page 64





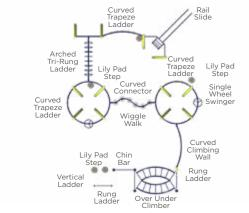
PS5-71366





PS5-71364

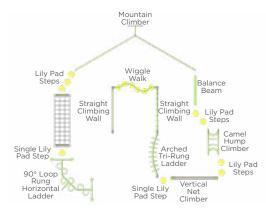
Page 65



PS5-71363

Page 65





PS3-71844-1

Page 66

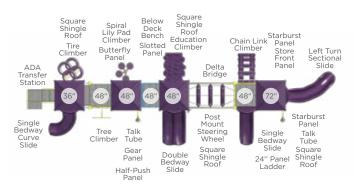




PS5-72546

Page 67

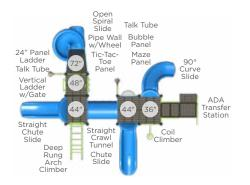




Play Structure Overhead Views

PS3-33669-1

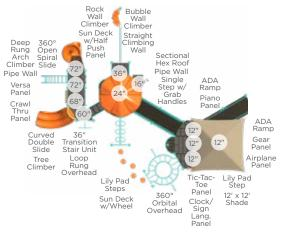




PS5-70851-2

Page 68

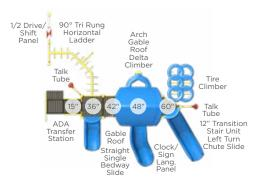




PS3-71021

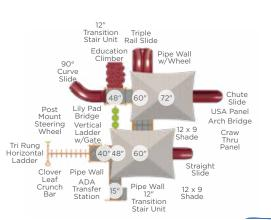
Page 68





PS3-71392-1





PS3-70058



PS3-71784-1



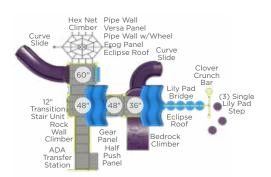


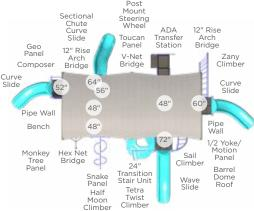
PS3-71731-1

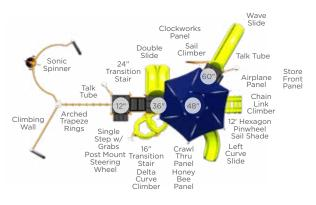


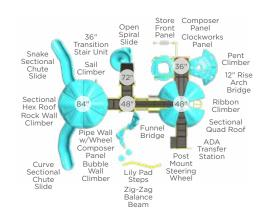
PS3-71814







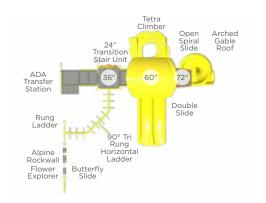




Play Structure Overhead Views

PS3-72372

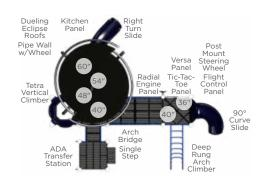




PS5-71096

Page 72

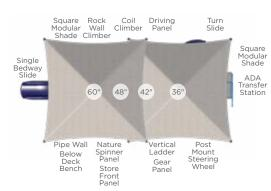




PS3-71067

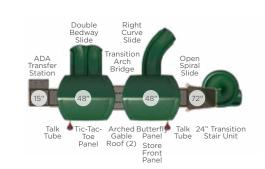
Page 72





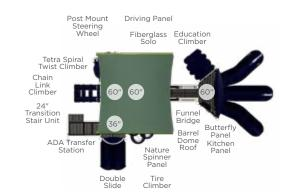
PS3-71313





PS3-71816

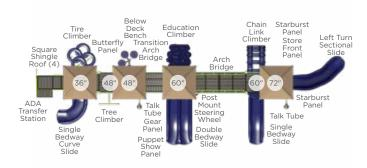




PS3-33461-2

Page 74






PS3-70570

Page 74

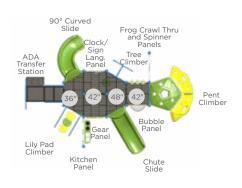




PS3-31908

Page 75



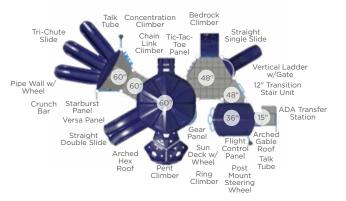


Play Structure Overhead Views

PS5-70244-4

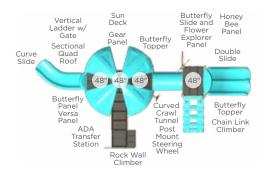
Page 75





PS3-72374





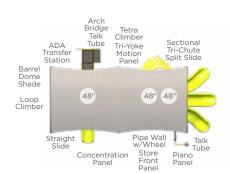
PS3-71835





PS3-72373





PS3-71032

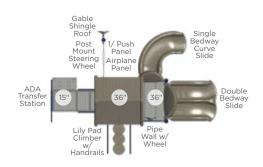




PS3-71158

Page 78





PS3-71586

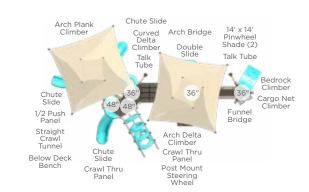




PS5-72553

Page 79

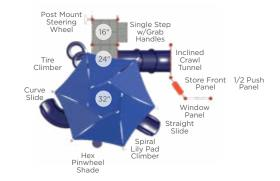




Play Structure Overhead Views

PS3-71968

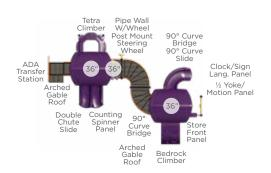
Page 79



PS3-71098

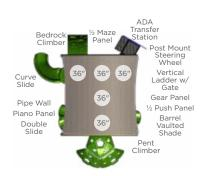
Page 80





PS3-71401

Page 80



PS3-31400-1





PS3-72549

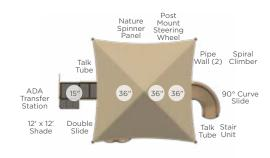




PS3-70693

Page 82

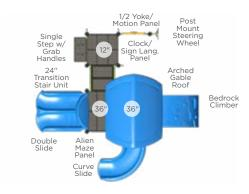




PS3-72216

Page 82





PS3-31905

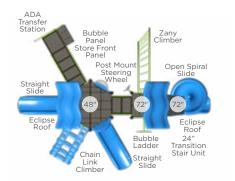
Page 82





Play Structure Overhead Views





PS3-32207 Page 83





PS3-72338







Ordering is as easy as contacting your local Superior sales representative. They'll answer any questions and provide up-to-date pricing and shipping information for our products. To start, visit srpplayground.com/why-superior/materials to find your local representative's contact information. Superior also makes it easy for clients to buy by utilizing reputable national purchasing cooperatives.

State-Specific Opportunities



The NASPO ValuePoint Cooperative Purchasing Organization is available to all public agencies, institutes of higher education, political subdivisions, and, in some cases, non-profit organizations in states who have obtained a NASPO ValuePoint Participating Addendum. Currently, we have partnered with the following states under NASPO ValuePoint Master Agreement No.: 6482.

- Kansas
- Montana
- New Mexico
- New York
- North Dakota
- Oregon
- Oklahoma
- South Carolina
- South Dakota
- Utah
- Washington
- And More!

For Businesses



A UNITED COMMUNITY BANK COMPANY

Navitas Credit Corporation is a nationwide direct lender with a focus on small and medium sized businesses. Navitas provides capital in the form of leases and loans to assist businesses in acquiring the equipment and financing they need to grow and stay competitive.

For Government Entities



BuyBoard is an online purchasing cooperative that gives its members best pricing on products, equipment, and services that they use every day. Members save time and resources because the competitive procurement process has already been completed. BuyBoard's nationwide members include those in public schools, municipalities, county government, and all types of local government agencies and non-profits.



HGACBuy is a cooperative purchasing network available to local governments, state agencies, and certain non-profit corporations nationwide. All products offered by HGACBuy have been awarded through a public competitive process. To become a member of HGACBuy and to view products like ours, visit hgacbuy.org.



GSA Advantage! is an online cooperative purchasing program that provides access to thousands of products and services. State and local government entities can take advantage of this buying power to get you the best value and price.

For Everyone

Our Certified Partners have extensive knowledge and training in all Superior products. Find your closest representative by visiting srpplayground.com and clicking "Contact a Representative."



In our effort to provide safer, quality play products for children, our products meet or exceed the standards set forth by the below organizations. Additionally, we follow our own strict in-house standards and guidelines.

International Play Equipment Manufacturers Association™

In the interest of playground safety, the International Play Equipment Manufacturers Association (IPEMA™) provides a thirdparty certification service whereby a designated independent laboratory, TÜV SÜD America Inc., (TÜV), validates an equipment manufacturer's certification of conformance to the standards below.

- ASTM F1487-11, excluding sections 7.1.1, 10 and 12.6.1: Standard Consumer Safety Performance Specification for Playground Equipment for Public Use
- CAN/CSA-Z614-14, excluding clauses 9.8, 10, and 11: Children's Playspaces and Equipment

A list of current validated products may be viewed on their website at www.ipema.org. SRP is a member of this organization.



American Society for Testing and Materials

The American Society for Testing and Materials (ASTM) is an independent and world renowned developer of

technical standards utilized in testing a multitude of products. ASTM developed F1487 Standard Consumer Safety Performance Specifications for Playground Equipment for Public Use. The current standard is F1487-11, published in 2011.



U.S. Consumer Product Safety Commission

The U.S. Consumer Product Safety Commission (CPSC) presents safety guidelines through the publication of

their Public Playground Safety Handbook. This handbook promotes greater safety awareness among those who purchase, install, and maintain public playground equipment. The handbook can be viewed on the CPSC's website, cpsc.gov.



The U.S. Access Board is a federal agency that promotes equality for people with disabilities. They've developed guidelines and standards for built environments, such as playgrounds

ISO 9001 and ISO 14001

ISO industry certification processes are issued by International Organization for Standardization. ISO 9001 is used to measure manufacturing standards and to certify company compliance with quality management systems covering design, development production, installation, inspection, and testing. ISO 4001, also known as the "Green Certification," specifies the requirements of an organization having an environmental management system (EMS). SRP's steel playground line is manufactured in an ISO 9001 and ISO 14001 certified facility

PCI 4000

Certification by the Powder Coating Institute recognizes competency and processes in place to consistently produce highquality powder coated products. PCI certification is the result of an extensive and rigorous audit process and SRP's steel playground manufacturing facility has this certification.

In-House Standards

At Superior, we only use quality playground materials. Our playgrounds are proudly made in the USA and are built to last.

To ensure the safest play for your children, we offer:

- Quality control inspection on all parts and shipments
- All products must pass inspection in our IPEMA Certified In-House Testing Facility
- In-house production of most products
- All products meet or exceed CPSC, ASTM, and ADA Safety Guidelines
- On-staff CPSI certified employees
- Local field factory trained installation technicians
- Direct connect component attachment system
- Products constructed from Allied's heavy-wall galvanized Qued steel tubing, which is protected by Allied's patented Flo-Coat® process that uses triple-coat corrosion protection (zinc, conversion coating, and clear topcoat) to provide a smooth, shiny appearance that is unmatched in strength and durability

We Use Quality Playground Materials

Learn more about the materials we use in our playgrounds by visiting srpplayground.com/why-superior/materials.







Our warranty guarantees years of unlimited fun. View our full warranty by visiting us online at srpplayground.com/warranty.

Superior Recreational Products (SRP) warrants that its product will be free from defects in materials and workmanship as well as maintain structural integrity for the periods listed below from the date of invoice and once SRP has been paid in full. This warranty is in effect only if the product has been assembled and installed strictly in accordance with the setup instructions provided by SRP, good construction practices, and has been subjected only to normal use and exposure.

- Lifetime* Warranty on playground steel and recycled posts, all stainless steel hardware, c-line fittings, and aluminum post caps
- 20-Year Limited Warranty on steel Shade structures
- 15-Year Limited Warranty on playground pipes, rungs, loops and rails, roto-molded plastics, HDPE plastic sheets, punched steel decks, and recycled decks
- 10-Year Limited Warranty on shade fabric and Ascend Rope Climber cable breakage
- 5-Year Limited Warranty on powder coat and climber nets
- 3-Year Limited Warranty on electronic play and Ascend Rope Climber flexible rubber belting
- 1-Year Limited warranty on moving parts, Shade cable, and materials not covered above

Limited Warranty: Structural Steel

SRP offers a *Lifetime Limited Warranty on structural steel frames against failure due to rust-through corrosion under normal environmental conditions. Should the parts need to be replaced under the warranty, SRP will manufacture and ship new replacement parts at no charge for the first ten years, thereafter pro-rated at 50% for the second ten years and 25% from there on. Workmanship is warranted for a period of five years. This steel warranty shall be void if damage to the steel is caused by the installer or from physical damage, damage by salt spray or sprinkler systems, contact with chemicals, chlorine, pollution, misuse, vandalism, or any act of God.

Limited Warranty: Powder Coat

Superior Recreational Products offers a 5-year Limited Warranty for standard powder coating and a 7-Year Limited Warranty for Corrosion Defense Package powder coating to the original purchaser. This Limited Warranty is for factory applied finish only. Damage occurring from shipping, erection, vandalism, accidents, or field modification is not covered in this limited warranty and will require field touch-up immediately and periodically thereafter. The owner must report any defect in powder coat at the time the installation is completed. Not covered by this Limited Warranty are acute angles, welds, and end plates.

The Limited Warranty for powder coating provides the following after a 5-year exposure period when applied according to the recommendations listed on the product's technical data sheet and appropriate surface preparation has been utilized.

- The coatings shall retain their original color with a ΔE of <7.5 units for high chroma colors (yellows, reds, oranges, etc.) and a ΔE of<5.0 units for low chroma colors, when tested in accordance with ASTM D 2244.
- The coating shall retain a minimum of 50% of its original gloss level after washing, when tested in accordance with ASTM D 523.
- The coating shall exhibit chalking no worse than numerical rating of 6, when evaluated in accordance with ASTM D 659-80.

Stainless Steel Series (Powered by Playdale Playgrounds)

Playdale Playgrounds warrants its products to the original customer to be free from structural failure due to defect in materials or workmanship during normal use and installation in accordance with the published specifications. The warranty shall commence on the date of the invoice and terminate at the end of the period on the full warranty statement. The warranty is valid only if the products are installed properly and in conformance of the specifications, installation guides, Playdale Playgrounds design layout, and properly maintained in accordance with the maintenance schedule provided within the installation instructions. Playdale Playgrounds reserves the right to accept or reject any claim in whole or in part. Playdale Playgrounds will not accept the return of any product without prior approval by Playdale management.

SRP guarantees the speakers, sound chips, and circuit boards used in the production of their electronic play products for 3 years, against electronic failure caused by manufacturing defects. This guarantee does not include failure as a result of any form of misuse, vandalism or neglect including, but not limited to accidental damage while changing the batteries or servicing the internal electronics, a failure to follow the battery replacement guide, the troubleshooting guide or the care and maintenance

Pricing, Cancellation, Return, and Shipping Policies

All prices are F.O.B. factor and do not include freight, installation, shipping and handling, surfacing, or applicable taxes. All prices listed were current at the time of printing and in U.S. currency. Prices are subject to change without notice. To view our return policy, please visit superiorrecreational products.com/returns. For information on Return Material Authorizations please call 1.800.327.8774. To view our shipping policy, please visit superiorrecreational products.com/shipping. For any further information, please call 1.800.327.8774.

*For the purpose of this warranty, lifetime encompasses no specific term of years, but rather that seller warrants to its original customer for as long as the original customer owns the product and uses the product for its intended purpose that the product and all parts will be free from defects in materials and manufacturing workmanship. This warranty does not cover damage caused by vandalism, misuse or abuse, altered or modified parts, or cosmetic damage such as scratches, dents, or fading or weathering and normal wear and tear. This warranty is valid only if the structures are installed in conformity with instructions provided by Superior Recreational Products using approved Superior Recreational Products parts. Superior Recreational Products will deliver the repaired or replacement part or parts to the site free of charge, but will not be responsible for labor or the labor costs of replacement. Warranty claims must be filed within the applicable warranty period and accompanied by

Color Options

Metal Colors

Gloss Matte or Metallic

Plastic Colors



Activity Panel & Panel Colors



Shade Colors | More Available!



Steel Deck Colors



Ascend Rope Colors



Recycled Deck & Post Colors




Belt Seat Colors





185

Color Schemes



Yellow

Cream









Parrot

Yellow

Red

Sky Blue

Spring Green







Del Rio

Vanilla

Champagne

Royal Purple

Chartreuse

Royal Purple

Aqua Vista

Metallic

White

Orange

Azure Steel Gray

Pistachio

Vanilla

Beige

Lime

Chartreuse

Burgundy

Butterscotch

Ocean





















1050 Columbia Drive Carrollton, GA 30117

866.699.4339

srpplayground.com

















